

(CBME TIME TABLE (PROFESSIONAL YEAR 3 PART I) BATCH: 2019-20 (1st Half						
D A Y & D A T E	8.30AM TO 9.30AM	CLI NIC AL PO STI NG S 9.3 OA M T O 12. 30 P M L U N C H 12. 30 P M T O 1.0 O P M.	1.00 PM TO 2.00PM	2.00PM TO 3.30PM	3.30 TO 5.00P M	COLO R CODI NG	
M O N W EE K 1	General Surgery (Lect)SU25.1 Describe applied anatomy and appropriate investigations for breast disease		Dermatology (Lect)1Identify and distinguish skin lesions of SLE	Community Medicine (Lect)CM8.1 Describe and discuss the epidemiologi cal and control measures including the use of		General Medicin e	



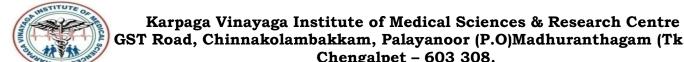
			essential laboratory		
			tests at the		
			primary care level for		
			communicabl		
			e disease (
			filariasis) (L)		
Т	Orthopaedics	General Medicine	OBGY	CM	General
U	(Lect)OR1.3	(Lect))IM1.1	(Lect)OG12.4	Pandem	Surgery
E	Describe and	Describe and	define	ic	5 65. 7
	discuss the	discuss the	classify and	module	
	aetiopathogen	epidemiology,	describe the	Outbre	
	esis, clinical	pathogenesis	etiology,	ak	
	features,	clinical evolution	pathophysiol	Manage	
	investigations,	and course of	ogy,	ment	
	and principles	common causes	diagnosis	includin	
	of	of heart disease	investigation	g	
	management	including:	s ,criteria,	Quaran	
	of soft tissue	rheumatic/	adverse	tine,	
	injuries	valvular, ischemic,	effects on	Isolatio	
	,	hypertrophic	the mother	n,	
		inflammatory	and foetus	Contact	
		IM1.2 Describe	and the	Tracing	
		and discuss the	management	1.5 hrs	
		genetic basis of	during		
		some forms of	pregnancy		
		heart failure	and labor		
		IM1.4 Stage heart	and		
		failure	complication		
		IM1.5 Describe	s of heart		
		,discuss and	diseases in		
		differentiate the	pregnancy		
		processes			
		involved in R Vs L			
		heart failure,			
		systolic vs			



		diastolic failure		
		IM1.6 Describe		
		and discuss the		
		compensatory		
		mechanisms		
		involved in heart		
		failure including		
		cardiac		
		remodelling and		
		neurohormonal		
		adaptations		
		IM1.7 Enumerate,		
		describe and		
		discuss the		
		factors that		
		exacerbate heart		
		failure, dietary		
		factors drugs etc.		
W	OBGY(Integ	ENT (Lect) EN1.1	Community	OBGY
Е	teaching/Semi	Describe the	Medicine	
D	nar/tutorials)O	Anatomy &	(Integ	
	G8.2 received	physiology of ear,	teaching/Sem	
	document and	nose, throat,	inar/tutorials)	
	present and	head & neck	CM8.1	
	obstetrics		Describe and	
	history			
			discuss the	
	including		epidemiologi	
			epidemiologi cal and	
	including		epidemiologi cal and control	
	including menstrual		epidemiologi cal and control measures	
	including menstrual history last		epidemiologi cal and control	
	including menstrual history last menstrual		epidemiologi cal and control measures including the	
	including menstrual history last menstrual period		epidemiologi cal and control measures including the use of	
	including menstrual history last menstrual period previous		epidemiologi cal and control measures including the use of essential	
	including menstrual history last menstrual period previous history		epidemiologi cal and control measures including the use of essential laboratory tests at the primary care	
	including menstrual history last menstrual period previous history comorbid		epidemiologi cal and control measures including the use of essential laboratory tests at the	



		1		1.	I	
	history OG8.3			e disease (
	describe			Malaria) (IT)		
	demonstrate					
	document and					
	perform and					
	optical					
	examination					
	including					
	general and					
	abdominal					
	examination					
	and clinical					
	monitoring of					
	maternal and					
	fetal well being					
	OG8.6 assess					
	and counsel a					
	patient in a					
	simulated					
	environment					
	regarding					
	appropriate					
	nutrition in					
	pregnancy					
Т	ENT (Integ		General Medicine	Ophthalmolo	CM	Paediatr
H	teaching/Semi		(Integ	gy	Pandem	ics
U R	nar/tutorials)		teaching/Seminar	(Lect)OP1.1	ic	
'`	AN36.1		/tutorials)IM1.8	Describe the	module	
	Describe the		Describe and	physiology of	Outbre	
	(1)		discuss the	vision	ak	
	morphology,		pathogenesis and		Manage	
	relations,		development of		ment	
	blood supply		common		includin	
	and applied		arrythmias		g	
	anatomy of		involved in heart		Quaran	
	palatine tonsil		failure particularly		tine,	
	and (2)		atrial fibrillation		Isolatio	



GST Road, Chinnakolambakkam, Palayanoor (P.O)Madhuranthagam (Tk.), Chengalpet - 603 308.

composition of	IM1.19	n,	
soft palate	Enumerate the	Contact	
	indications for	Tracing	
	and describe the	1.5 hrs	
	findings of heart		
	failure with the		
	following		
	conditions		
	including: 2D		
	echocardiography		
	, brain natriuretic		
	peptide, exercise		
	testing, nuclear		
	medicine testing		
	and coronary		
	angiogram		
	IM1.23 Describe,		
	prescribe and		
	communicate non		
	pharmacologic		
	management of heart failure		
	including sodium		
	restriction,		
	physical activity		
	and limitations IM1.24 Describe		
	and discuss the		
	pharmacology of		
	drugs including		
	indications,		
	contraindications		
	in the		
	management of		
	heart failure		
	including		
	diuretics, ACE		



FR .	Radiology	inhibitors, Beta blockers, aldosterone antagonists and cardiac glycosides IM1.25 Enumerate the indications for valvuloplasty, valvotomy, coronary revascularization and cardiac transplantation Ophthalmology	Forensic	СМ	Orthopa
'	(Lect)RD1.2.De scribe the	(Integ teaching/Seminar	Medicine & Toxicology(L	Pandem ic	edics
	evolution of Radiodiagnosis.	/tutorials)PY10.18 Describe and	ect) - FM 3.1 to FM 3.8	module Outbre	
	Identify various radiological	discuss the physiological	Injuries General - 1	ak Manage	
	equipments In	basis of lesion in		ment	
	the current era	visual pathway		includin g	
				Quaran tine,	
				Isolatio n,	
				Contact	
				Tracing 1.5 hrs	



S A T	Dermatology (Lect)Describe drugs used in skin disorders	Paediatrics (Integ teaching/Seminar /tutorials) PE1.1 Define the terminologies Growth and development and discuss the factors affecting normal growth and development	IA OPHTHALMO LOGY (1)	Forensic Medicin e & Toxicolo gy
M O N W EE K 2	General Surgery (Lect) SU25.2 Describe the etiopathogene sis, clinical features and principles of management of benign breast disease including infections of the breast	Dermatology (Integ teaching/Seminar /tutorials) Enumerate the indications and describe the pharmacology, administration and adverse reaction of pharmacotherapi es for dermatologic lesions in HIV	Community Medicine (Lect)CM8.1 Describe and discuss the epidemiologi cal and control measures including the use of essential laboratory tests at the primary care level for communicabl e disease JE (L)	Commu nity Medicin e



T U E	Orthopaedics (Lect)OR2.3Sel ect, prescribe and communicate appropriate medications for relief of joint pain	General Medicine (Lect)IM1.9 Describe and discuss the clinical presentation and features, diagnosis, recognition and management of acute rheumatic fever	OBGY (Lect)8.4 describe an demonstrate clinical monitoring of maternal and fetal will being 8.5 describe an demonstrate pelvic assessment in the model	CM Pandem ic module Outbre ak Manage ment includin g Quaran tine, Isolatio n, Contact Tracing 30 min	Dermat ology(le ct) Enumer ate the indicatio ns and describe the pharma cology, administ ration and adverse reaction of pharma cothera pies for commo n viral illnesses of the
W E D	OBGY(Integ teaching/Semi nar/tutorials) 24.1 define classify and discuss abnormal uterine bleeding its etiology clinical features investigation	ENT (Lect) EN1 2 Describe the pathophysiology of common diseases in ENT	Community Medicine (Integ teaching/Sem inar/tutorials) CM8.1 Describe and discuss the epidemiologi cal and control measures including the		of the skin Psychiat ry



	diagnosis and management		use of essential laboratory tests at the primary care level for communicabl e disease (Yellow fever, Nipah,KFD,c hikungunya fever, brucellosis, leptospirosis) (S)		
T H U R	ENT (Integ teaching/Semi nar/tutorials) AN36.2 Describe the components and functions of waldeyer's lymphatic ring	General Medicine (Integ teaching/Seminar /tutorials) IM2.2 Discuss the aetiology of risk factors both modifiable and non modifiable of atherosclerosis and IHD IM2.3 Discuss and describe the lipid cycle and the role of dyslipidemia in the pathogenesis of atherosclerosis IM2.18 Discuss and describe the indications, formulations, doses, side effects	Ophthalmolo gy (Integ teaching/Se minar/tutori als)PY10.17 Describe and discuss functional anatomy of eye, physiology of image formation, physiology of vision including colour vision, Refractive errors, colour blindness, Physiology of	CM Pandem ic module : Interdis ciplinar y Collabo ration, Principl es of Public Health Adminis tration, Health Econom ics,Inter national Health 1.5 hr	Respirat ory Medicin e



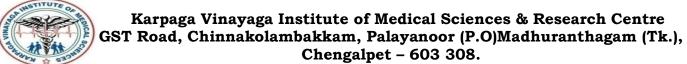
		and monitoring for drugs used in the management of dyslipidemia	pupil and light reflex		
FR	Radiology (Lect/Demonst ation)RD1.11.D escribe preparation of patient for common imaging procedures	Ophthalmology (SDL)OP1.3 Demonstrate the steps in performing the visual acuity assessment for distance vision, near vision, colour vision, the pin hole test and the menace and blink reflexes	Forensic Medicine & Toxicology(In teg teaching/Se minar/tutori als) -FM14.9 Skeletal remains - 1	CM Pandem ic module : Interdis ciplinar y Collabo ration, Principl es of Public Health Adminis tration, Health Econom ics,Inter national Health 1.5 hr	Otorhin olaryng ology/E NT



S A T	Dermatology (Lect)Describe structure & function of skin with its appendages	Paediatrics (Integ teaching/Seminar /tutorials) PE 1.2Discuss and describe the patterns of growth in infants, children and adolescents	IA ENT (1)		Ophthal mology
M O N W EE K 3	General Surgery (Lect)SU25.3 Describe the etiopathogene sis, clinical features, Investigations and principles of treatment of malignant tumours of breast.	Dermatology (Lect)Enumerate the cutaneous features of Type 2 diabetes	Community Medicine (Lect)CM8.1 Describe and discuss the epidemiologi cal and control measures including the use of essential laboratory tests at the primary care level for communicabl e disease Rabies(L)		Radiodi agnosis & Radioth erapy
T U E	Orthopaedics (Lect)OR2.8 Describe and discuss the aetiopathogen esis, mechanism of injury, clinical features,	General Medicine (Lect)IM2.14 Discuss and describe the indications for admission to a coronary care unit and supportive therapy for a patient with acute	OBGY (Lect)OG26.1 describe and discuss the YouTube pathogenesis clinical features investigation and	CM Pandem ic module : Interdis ciplinar y Collabo ration,	Anesthe siology



	investigations and principles of management of spine injuries with emphasis on mobilisation of the patient	coronary syndrome IM2.15 Discuss and describe the medications used in patients with an acute coronary syndrome based on the clinical presentation IM2.16 Discuss and describe the indications for acute thrombolysis, PTCA and CABG	implications on health and fertility and management of endometriosi s and adenomyosis	Principl es of Public Health Adminis tration, Health Econom ics,Inter national Health 1.5 hr	
W E D	OBGY(Integ teaching/Semi nar/tutorials)O G2.1 describe and discuss the development and anatomy of the female reproductive tract relationship to other pelvic organs applied anatomy as related to Obstetrics and gynaecology	ENT (Lect) EN4.13 Describe the clinical features, investigations and principles of management of Otosclerosis	Community Medicine (Integ teaching/Sem inar/tutorials) CM8.1 Describe and discuss the epidemiologi cal and control measures including the use of essential laboratory tests at the primary care level for communicabl e disease Rickettsial		Sports and Extra- curricul ar as in continu ation with 2nd Professi onal year



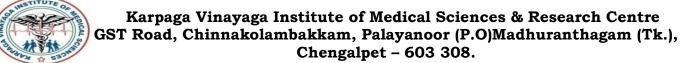
			diseases (S)	
T H U R	ENT (Integ teaching/Semi nar/tutorials) AN36.3 Describe the boundaries and clinical significance of pyriform fossa	General Medicine (Integ teaching/Seminar /tutorials)IM2.23 Describe and discuss the indications for nitrates, anti platelet agents, gpIIb IIIa inhibitors, beta blockers, ACE inhibitors etc in the management of coronary syndromes IM2.19 Discuss and describe the pathogenesis, recognition and management of complications of acute coronary syndromes including arrhythmias, shock, LV dysfunction, papillary muscle rupture and	Ophthalmolo gy (Lect)OP1.2 Define, classify and describe the types and methods of correcting refractive errors	CM Pandem ic module : Interdis ciplinar y Collabo ration, Principl es of Public Health Adminis tration, Health Econom ics,Inter national Health 30 min



		pericarditis IM2.20 Discuss and describe the assessment and relief of pain in acute coronary syndromes IM2.17 Discuss and describe the indications and methods of cardiac rehabilitation		
FRI	Radiology (Lect/Demonst ation)RD1.1&R D1.12.Define radiation and the interaction of radiation and importance of radiation protection.Des cribe the effects of radiation in pregnancy and the methods of prevention/minimization of radiation exposure	Ophthalmology (Integ teaching/Seminar /tutorials)PY10.19 Describe and discuss auditory & visual evoke potentials	Forensic Medicine & Toxicology(L ect) -FM 3.11 to FM 3.12 Injuries Regional - 1	

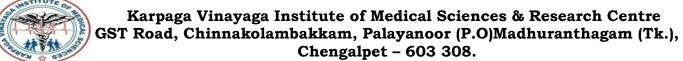


S A T	Dermatology (Lect)Describe the prevention of congenital syphilis	Paediatrics (Integ teaching/Seminar /tutorials) PE1.5 Define development and discuss the normal developmental mile stones with respect to motor, behaviour, social, adaptive and language	IA COMMUNITY MEDICINE (1)	
M o n W EE K 4	General Surgery (Lect) SU26.1 Outline the role of surgery in the management of coronary heart disease,	Dermatology (Integ teaching/Seminar /tutorials) Describe the etiology, microbiology, pathogenesis and clinical presentations and diagnostic features of dermatophytes	Community Medicine (Lect)CM8.1 Describe and discuss the epidemiologi cal and control measures including the use of essential laboratory tests at the primary care level for communicabl e disease- plague (L)	



Phone - 044/71565100, Web: kims.edu.in, Email: principal@kims.edu.in

General Medicine Orthopaedics(L **OBGY** ect)OR2.9Descr (Lect)22.1 (Integ ibe and discuss teaching/Seminar the physical the mechanism /tutorials)IM3.2 characteristi of injury, Discuss and cs of Clinical describe the physiological features. aetiologies of vaginal various kinds of investigations discharge pneumonia and 22.2 describe and principle of their microbiology and discuss depending on the the apology management of acetabular setting and with special fracture immune status of emphasis on the host candida, trich IM3.15 Describe omonas,vagi and enumerate nosis and the indications for their characteristi hospitalisation in patients with cs clinical pneumonia diagnosis IM3.16 Describe investigation and enumerate s genital the indications for hygiene isolation and management barrier nursing in of common patients with causes and the pneumonia IM3.17 Describe syndrome and discuss the management OG27.1 supportive describe and therapy in patients with discuss the pneumonia etiology, including oxygen pathology, use and clinical indications for features, ventilation differential



			diagnosis,	
			investigation , management and long term implications of sexually transmitted infectionsOG 27.2 describe and discuss the etiology pathology clinical features differential diagnosis investigation s management and long- term implications of genital tuberculosis	
W E D	OBGY(Integ teaching/Semi nar/tutorials)O G4.1 describe and discuss the basic embryology of foetus factors influencing fetal growth and	ENT (Lect) EN4.14 Describe the clinical features, investigations and principles of management of Sudden Sensorineural Hearing Loss	Community Medicine (Integ teaching/Sem inar/tutorials) CM8.1 Describe and discuss the epidemiologi cal and control measures	



	development anatomy and physiology of placenta and teratogenesis		including the use of essential laboratory tests at the primary care level for communicabl e disease-Parasitic Zoonoses (S)	
T H U R	ENT (Integ teaching/Semi nar/tutorials) AN36.4 Describe the anatomical basis of tonsilitis, tonsillectomy, adenoids and peri-tonsillar abscess	General Medicine (Integ teaching/Seminar /tutorials)IM5.13 Enumerate the indications for ultrasound and other imaging studies including MRCP and ERCP and describe the findings in liver disease.	Ophthalmolo gy (Integ teaching/Se minar/tutori als)AN30.5 Explain effect of pituitary tumours on visual pathway	
FR I	Radiology (Bedside, Small groupdiscussio n)RD1.13.Descr ibe the components of the PC & PNDT Act and its medicolegal implications	Ophthalmology (SDL)OP9.3 Describe the role of refractive error correction in a patient with headache and enumerate the indications for referral	Forensic Medicine & Toxicology(In teg teaching/Se minar/tutori als) FM14.9 Skeletal remains - 2	



S A T	Dermatology (Lect)Describe the etiology, microbiology, pathogenesis and clinical presentations and diagnostic	Paediatrics (Integ teaching/Seminar /tutorials) PE 2.1 Discuss the etio-pathogenesis, clinical features and management	IA FMT (1)	
	features of common viral infections of the skin in adults and children	of a child who fails to thrive		
MONWEE K5	General Surgery (Lect)SU26.1 valvular heart diseases	Dermatology (Lect)Classify, describe the epidemiology, etiology, microbiology, pathogenesis, clinical presentations and diagnostic features of Leprosy	Community Medicine (Lect)CM8.1 Describe and discuss the epidemiologi cal and control measures including the use of essential laboratory tests at the primary care level for communicabl e disease- Leprosy (L)	



Т	Orthopaedics(C	General Medicine	OG27.3	CM
U E	ase	(Lect)IM6.3	describe and	PANDE
E	discussion)OR1	Describe and	discuss the	MIC
	4.1Demonstrat	discuss the	etiology	MODUL
	e the ability to	relationship	pathology	Е
	counsel	between CDC	clinical	Operati
	patients	count and the	features	onal
	regarding	risk of	differential	Researc
	prognosis in	opportunistic	diagnosis	h,Field
	patients with	infections	investigation	Work &
	various	IM6.4 Describe	S	Survilla
	orthopedic	and discuss the	management	nce
	illnesses like a.	pathogenesis,	and long-	1.5hrs
	fractures with	evolution and	term	
	disabilities b.	clinical features	complication	
	fractures that	of common HIV	s of HIV	
	require	related		
	prolonged bed	opportunistic		
	stay c. bone	infections		
	tumours d.	IM6.5 Describe		
	congenital	and discuss the		
	disabilities	pathogenesis,		
		evolution and		
		clinical features		
		of common HIV		
		related		
		malignancies		
		IM6.6 Describe		
		and discuss the		
		pathogenesis,		
		evolution and clinical features		
		of common HIV		
		related skin and		
		oral lesions		
		oral lesions		
1				



W E D	OBGY(Integ teaching/Semi nar/tutorials)8. 1 describe and discuss the objectives of antenatal care assessment of period of gestation screening of high risk factors	ENT (Lect) EN4.15 Describe the clinical features, investigations and principles of management of Noise Induced Hearing Loss	Community Medicine (Integ teaching/Sem inar/tutorials) CM8.1 Describe and discuss the epidemiologi cal and control measures including the use of essential laboratory tests at the primary care level for communicabl e disease- AIDS (IT)	
T H U R	ENT (Integ teaching/Semi nar/tutorials) AN36.5 Describe the clinical significance of Killian's dehiscence	General Medicine (Integ teaching/Seminar /tutorials) IM6.16 Discuss and describe the principles of HAART, the classes of antiretrovirals used, adverse reactions and interactions IM6.17 Discuss and describe the principles and	Ophthalmolo gy (Lect)OP1.4 Enumerate the indications and describe the principles of refractive surgery	CM PANDE MIC MODUL E Operati onal Researc h,Field Work & Survilla nce 1.5hrs



		regimens used in post exposure prophylaxis IM6.18 Enumerate the indications and discuss prophylactic drugs used to prevent HIV related opportunistic infections		
FR	Radiology (Lect).RD1.3.En umerate indications for various common radiological investigations, choose the most appropriate and cost effective method and interpret findings in common conditions pertaining to disorder of ENT	Ophthalmology (Integ teaching/Seminar /tutorials)AN31.3 Describe anatomical basis of Horner's syndrome	Forensic Medicine & Toxicology(L ect) - FM3.9 to FM3.10 Firearms - 1	CM PANDE MIC MODUL E Operati onal Researc h,Field Work & Survilla nce 1.5hrs



S A T	Dermatology (Lect)Enumerat e and describe the various changes in Zinc deficiency in children	Paediatrics (Integ teaching/Seminar /tutorials) PE3.1 Define, enumerate and discuss the causes of developmental delay and disability including intellectual disability in children	IA OPHTHALMO LOGY (2)	
M O N W EE K 6	General Surgery (Lect) General Surgery (Lect) SU26.1and congenital heart diseases	Dermatology (Integ teaching/Seminar /tutorials)Enumer ate the indications and describe the pharmacology, administration and adverse reaction of pharmacotherapi es for various classes of leprosy based on national guidelines	Community Medicine (Lect)CM8.1 Describe and discuss the epidemiologi cal and control measures including the use of essential laboratory tests at the primary care level for communicabl e disease- STD (L)	
T U E	Orthopaedics (Lect)0R2.10 Describe and discuss the aetiopathogen esis,	General Medicine (Lect)IM5.14 Outline a diagnostic approach to liver disease based on	OBGY (Lect)OG12.6 describe the clinical features detection	CM PANDE MIC MODUL E Operati



	mechanism of injury, clinical features, investigations and principles of management of fractures of proximal femur	hyperbilirubinemi a, liver function changes and hepatitis serology	effect of pregnancy on the disease and impact of the disease on pregnancy complication s and management of liver disease in pregnancy	onal Researc h,Field Work & Survilla nce 1.5hrs
W E D	OBGY(Integ teaching/Semi nar/tutorials)O G3.1 describe the physiology of ovulation menstruation fertilization implantation and gametogenesis	ENT (Lect) EN4.18 Describe the clinical features, investigations and principles of management of Facial Nerve palsy	Community Medicine (Integ teaching/Sem inar/tutorials) CM8.1 Describe and discuss the epidemiologi cal and control measures including the use of essential laboratory tests at the primary care level for communicabl e disease- Trachoma, Tetanus, Yaw s (S)	



-	5NF /1 .	1	0 100		014
T H	ENT (Integ		General Medicine	Ophthalmolo	CM
U	teaching/Semi		(Integ	gy (Integ	PANDE
R	nar/tutorials)		teaching/Seminar	teaching/Se	MIC
	AN37.1		/tutorials)	minar/tutori	MODUL
	Describe &		IM5.5 Describe	als)Refractiv	E
	demonstrate		and discuss the	e error -	Operati
	features of		pathophysiology	Seminar	onal
	nasal septum,		and clinical		Researc
	lateral wall of		evolution of		h,Field
	nose,		alcoholic liver		Work &
	their blood		disease		Survilla
	supply and				nce
	nerve supply				1.5hrs
FR	Radiology(Inte		Ophthalmology	Forensic	CM
	g		(SDL)OP1.5	Medicine &	PANDE
	teaching/Semi		Define,	Toxicology(In	MIC
	nar/tutorials).R		enumerate the	teg	MODUL
	D1.5.Enumerat		types and the	teaching/Se	Е
	e indications		mechanism by	minar/tutori	Operati
	for various		which	als) -FM14.9	onal
	common		strabismus leads	Skeletal	Researc
	radiological		to amblyopia	remains - 3	h,Field
	investigations,				Work &
	choose the				Survilla
	most				nce 30
	appropriate				minutes
	and cost				
	effective				
	method and				
	interpret				
	findings in				
	common				
	conditions				
	pertaining to				
	disorder in				
	internal				
	medicine				



S A T	Dermatology (Lect)enumerat e and describe the various causes of bullous lesions in newborns	IA	Paediatrics (Integ teaching/Seminar /tutorials) PE5.1 Describe the clinical features, diagnosis and management of thumb sucking	IA ENT (2)	
M O N W EE K 7	General Surgery (Lect) SUSU26.3 Describe the clinical features of mediastinal diseases.		Dermatology (Lect)describe and discuss various cuateneous changes in diabetis mellitus	Community Medicine (Lect)CM 8.2 Describe and discuss the epidemiologi cal and control measures including the use of essential laboratory tests at the primary care level for Non Communicab le diseases (coronary heart disease & Hypertensio n.) (L)	



Т	Orthopaedics	General Medicine	OBGY	
U E	(Lect)OR4.1Des	(Lect)	(Lect)OG8.1	
-	cribe and	IM5.16 Describe	enumerate	
	discuss the	and discuss the	describe and	
	clinical	management of	discuss the	
	features,	hepatitis,	objectives of	
	Investigation	cirrhosis, portal	antinatal	
	and principles	hypertension,	care	
	of	ascites	assessment	
	management	spontaneous,	of period of	
	of Tuberculosis	bacterial	gestation	
	affecting major	peritonitis and	screening for	
	joints (Hip,	hepatic	high-risk	
	Knee) including	encephalopathy	factors	
	cold abcess	IM5.18		
	and caries	Enumerate the		
	spine	indications for		
		hepatic		
		transplantation		
W	OBGY(Integ	ENT (Lect) EN4.19	Community	
E D	teaching/Semi	Describe the	Medicine	
	nar/tutorials)O	clinical features,	(Integ	
	G 20.1	investigations and	teaching/Se	
	enumerate the	principles of	minar/tutori	
	indications and	management of	als)CM 8.2	
	describe and	Vertigo	Describe and	
	discuss the		discuss the	
	legal aspects		epidemiologi	
	indications		cal and	
	methods for		control	
	first and		measures	
	second		including the	
	trimester MTP		use of	
	complications		essential	
	complications and		essential laboratory	
	complications		essential	



	complications of medical termination of pregnancy		level for Non Communicab le diseases (cancer) (SGD)	
T H U R	ENT (Integ teaching/Semi nar/tutorials) AN37.2 Describe location and functional anatomy of paranasal sinuses	General Medicine (Integ teaching/Seminar /tutorials) IM5.8 Describe and discuss the pathophysiology, clinical evolution and complications cholelithiasis and cholecystitis	Ophthalmolo gy (Lect)OP9.2 Classify, enumerate the types, methods of diagnosis and indications for referral in a patient with heterotropia / strabismus	
FR I	Radiology(Inte g teaching/Semi nar/tutorials).R D1.6.Enumerat e indications for various common radiological investigations, choose the	Ophthalmology (Integ teaching/Seminar /tutorials)AN31.5 Explain the anatomical basis of oculomotor, trochlear and abducent nerve palsies along with	Forensic Medicine & Toxicology(L ect) - FM3.9 to FM3.10 Firearms - 2	



	most	strabismus		
	appropriate and cost effective method and interpret findings in common conditions pertaining to disorderls in surgery	Strabismus		
S A T	Dermatology(L ect)describe and discuss various causes and conditions associated with nutritional deficiency in children	Paediatrics (Integ teaching/Seminar /tutorials) PE5.2 Describe the clinical features, diagnosis and management of Feeding problems	IA COMMUNITY MEDICINE (2)	
MONWEE K8	General Surgery (Lect)SU26.3 of management of Mediastinal Tumours	Dermatology (SDL)1 Identify Candida species in fungal scrapings and KOH mount	Community Medicine (Lect)CM 8.2 Describe and discuss the epidemiologi cal and control measures including the use of essential laboratory tests at the primary care level for Non	



T	Orthopaedics(C	General Medicine	Communicab le diseases (Diabetes & obesity) (L)	
E	Discussion)OR1 3.1Participate in a team for procedures in patients and demonstrating the ability to perform on mannequins / simulated patients in the following: i. Above elbow	IM7.7 Discriminate, describe and discuss distinguishing articular from periarticular complaints IM7.8 Determine the potential causes of join pain based on the presenting	describe discuss and demonstrate the clinical features of pregnancy derived and discuss its differential diagnosis elaborate the principles	
	plaster ii. Below knee plaster iii. Above knee plaster iv. Thomas splint v. splinting for long bone fractures vi. Strapping for shoulder and clavicle trauma	features of joint involvement IM7.9 Describe the common signs and symptoms of articular and periarticular diseases IM7.10 Describe the systemic manifestations of rheumatologic disease	underlying and intrepet pregnancy tests	



W	OBGY(Integ	ENT (Lect) EN4.20	Community	
E				
D	teaching/Semi	Describe the	Medicine	
	nar/tutorials)O	clinical features,	(Integ	
	G7.1 describe	investigations and	teaching/Se	
	and discuss the	principles of	minar/tutori	
	changes in the	management of	als)CM 8.2	
	genital tract	Meniere's Disease	Describe and	
	cardiovascular		discuss the	
	system,		epidemiologi	
	respiratory,he		cal and	
	matology renal		control	
	and		measures	
	gastrointestinal		including the	
	system in		use of	
	pregnancy		essential	
	pregnancy			
			laboratory	
			tests at the	
			primary care	
			level for Non	
			Communicab	
			le diseases	
			(Stroke, RHD,	
			oral	
			diseases,	
			Accidents	
			and injuries)	
			(S)	



T H U R	ENT (Integ teaching/Semi nar/tutorials) AN37.3 Describe anatomical basis of sinusitis & maxillary sinus tumours	General Medicine (Integ teaching/Seminar /tutorials) IM8.3 Describe and discuss the genetic basis of hypertension IM8.4 Define and classify hypertension IM8.5 Describe and discuss the differences between primary and secondary hypertension IM8.6 Define, describe and discuss and recognise hypertensive urgency and	Ophthalmolo gy (Integ teaching/Se minar/tutori als)AN41.1 Describe & demonstrate parts and layers of eyeball	
FR I	Radiology(SDL). RD1.4.Enumer ate indications for various common radiological investigations, choose the most appropriate and cost effective method and	emergencyl Ophthalmology (SDL)OP2.1 Enumerate the causes, describe and discuss the aetiology, clinical presentations and diagnostic features of common conditions of the lid and adnexa including	Forensic Medicine & Toxicology(In teg teaching/Se minar/tutori als) -FM14.9 Skeletal remains - 4	



			11 1 1		
	interpret		Hordeolum		
	findings in		externum/		
	common		internum,		
	conditions		blepharitis,		
	pertaining to		preseptal		
	disorder in Ob		cellulitis,		
	& Gy		dacryocystitis,		
			hemangioma,		
			dermoid, ptosis,		
			entropion, lid lag,		
			lagopthalmos-		
			Part-1		
S	Dermatology		Paediatrics (Integ	IA FMT (2)	
A	(Lect) Identify		teaching/Seminar	, ,	
Т	Atopic		/tutorials) PE6.1		
	dermatitis and		Define		
	manage		Adolescence and		
			stages of		
			adolescence		
М	General		Dermatology	Community	
О	Surgery		(Lect)Describe the	Medicine	
N W	(Lect)SU26.4		etio-pathogenesis	(Lect)CM 8.2	
EE	Describe the		of Skin and soft	Describe and	
K	etiology,		tissue infections	discuss the	
9	pathogenesis,		and discuss the	epidemiologi	
	of Benign		clinical course,	cal and	
	tumours of		and the	control	
	Lung		laboratory	measures	
	-36		diagnosis.	including the	
				use of	
				essential	
				laboratory	
				tests at the	
				primary care	
				level for Non	
				Communicab	
				le diseases	
		1 1		TE 01269262	



			(Blindness) (L)	
T U E	Orthopaedics (Lect)OR1.4Des cribe and discuss the Principles of management of soft tissue injurie	General Medicine (Lect)IM8.7 Describe and discuss the clinical manifestations of the various aetiologies of secondary causes of hypertension IM8.8 Describe, discuss and identify target organ damage due to hypertension	OBGY (Lect)OG12.1 define classify and describe the etiology and pathophysiol ogy, early detection, investigation s principles of management of hypertensive disorders of pregnancy and eclampsia, complication s of eclampsia	
W E D	OBGY(Integ teaching/Semi nar/tutorials)9. 3 discuss the clinical features pathology differential diagnosis of	ENT (Lect) EN4.21 Describe the clinical features, investigations and principles of management of Tinnitus	Community Medicine (Integ teaching/Se minar/tutori als)CM 8.3 Enumerate and describe disease	



		1			
	acute			specific	
	abdomen in			National	
	early			Health	
	pregnancy and			Programs	
	discuss the			including	
	principles of			their	
	medical and			prevention	
	surgical			and	
	management			treatment of	
				a cas-	
				NPCDCS	
				(SGD)	
Т	ENT (Integ		General Medicine	Ophthalmolo	
H	teaching/Semi		(Integ	gy	
R	nar/tutorials)		teaching/Seminar	(Lect)OP2.1	
	AN38.1		/tutorials) IM8.14	Enumerate	
	Describe the		Develop an	the causes,	
	morphology,		appropriate	describe and	
	identify		treatment plan	discuss the	
	structure of		for essential	aetiology,	
	the wall, nerve		hypertension	clinical	
	supply,		IM8.20 Determine	presentation	
	blood supply		the need for	s and	
	and actions of		specialist	diagnostic	
	intrinsic and		consultation	features of	
	extrinsic			common	
	muscles of the			conditions of	
	larynx			the	
				lid and	
				adnexa	
				including	
				Hordeolum	
				externum/	
				internum,	
				blepharitis,	
				preseptal	
				cellulitis,	



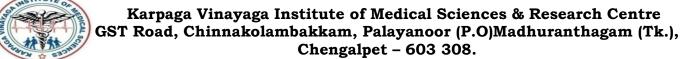
				dacryocystiti s, hemangioma , dermoid, ptosis, entropion, lid lag, lagopthalmo s(Part-2)	
FR	Radiology(Inte g teaching/Semi nar/tutorials)Id entify the bones and joints of upper limb seen in anteroposterio r and lateral view radiographs of shoulder region, arm, elbow, forearm and hand		Ophthalmology (Integ teaching/Seminar /tutorials)AN41.3 Describe the position, nerve supply and actions of intraocular muscles	Forensic Medicine & Toxicology(L ect) - FM2.24 Thermal Injures	
S A T	Dermatology (Lect)Demonstr ate (and classify based on) the clinical features of leprosy including an appropriate		Paediatrics (SDL)PE1.7 Perform Developmental assessment and interpret	IA OPHTHALMO LOGY (3)	



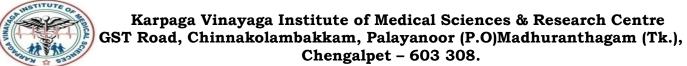
	neurologic examination			
M O N W EE K 10	General Surgery (Lect9)SU26.4 Describe the etiology, pathogenesis, clinical features of Malignant tumors oflung	Dermatology (SDL)2Identify and distinguish the dermatologic manifestations of HIV, its complications, opportunistic infections and adverse reactions	Community Medicine (Lect)CM 10.6 Enumerate and describe various family planning methods, their advantages and shortcoming s CM 10.7 Enumerate and describe the basis and principles of the Family Welfare Program including the organization, technical an operational aspects(L)	



T	Orthopaedics	General Medicine	OBGY	
U E	(Lect)OR2.7	(Lect)IM9.1	(Lect)OG12.2	
-	Describe and	Define, describe	define	
	discuss the	and classify	classify and	
	aetiopathogen	anemia based on	describe the	
	esis,	red blood cell size	etiology ,	
	mechanism of	and reticulocyte	pathophysiol	
	injury,	count	ogy,	
	clinical	IM9.7 Describe	diagnosis,	
	features,	and discuss the	investigation	
	investigations	meaning and	s ,adverse	
	and principles	utility of various	effects on	
	of	components of	the mother	
	management	the hemogram	and foetus	
	of	IM9.8 Describe	and the	
	pelvic injuries	and discuss the	management	
	with emphasis	various tests for	during	
	on	iron deficiency	pregnancy	
	hemodynamic		and labor,	
	instability		and	
			complication	
			s of anaemia	
			in pregnancy	
W	OBGY(Integ	ENT (Lect) EN4.23	Community	
E D	teaching/Semi	Describe the	Medicine	
	nar/tutorials)2	clinical features,	(Integ	
	2.2describe an	investigations and	teaching/Se	
	discuss PPIUCD	principles of	minar/tutori	
	Program	management of	als)CM 9.3	
		DNS	Enumerate	
			and describe	
			the causes of	
			declining sex	
			ratio and its	
			social and	
			health	
			implications	



				CM 9.4	
				Enumerate	
				and describe	
				the causes	
				and	
				consequence	
				s of	
				population	
				explosion	
				and	
				population	
				dynamics of	
				India.CM 9.5	
				Describe the	
				methods of	
				population	
				control	
				(SGD)	
T	ENT (Integ		General Medicine	Ophthalmolo	
H	teaching/Semi		(Integ	gy (Integ	
R	nar/tutorials)		teaching/Seminar	teaching/Se	
	AN38.2		/tutorials)	minar/tutori	
	Dsescribe the		IM9.11 Describe	als)OP2.1	
	anatomical		the indications	Enumerate	
	aspects of		and interpret the	the causes,	
	laryngiti		results of a bone	describe and	
			marrow	discuss the	
			aspirations and	aetiology,	
			biopsy	clinical	
			IM9.12 Describe,	presentation	
			develop a	s and	
			diagnostic plan to	diagnostic	
			determine the	features of	
			aetiology of	common	
			anemia	conditions of	
				the	
				lid and	



			adnexa	
			including	
			Hordeolum	
			externum/	
			internum,	
			blepharitis,	
			preseptal	
			cellulitis,	
			dacryocystiti	
			s,	
			hemangioma	
			, dermoid,	
			ptosis,	
			entropion,	
			lid lag,	
			lagopthalmo	
			s-part 3	
FR Radio	ology	Ophthalmology	Forensic	
	.RD1.10.D	(SDL)OP2.1	Medicine &	
	be the role	Enumerate the	Toxicology(In	
	nergency	causes, describe	teg	
	ology,	and discuss the	teaching/Se	
	ellaneous	aetiology, clinical	minar/tutori	
& ap		presentations and	als) -FM1.9	
aspe		diagnostic	Forensic	
•	action	features of	Radiology -1	
	clinical	common	37	
depa	rtments	conditions of the		
		lid and adnexa		
		including		
		Hordeolum		
		externum/		
		internum,		
		blepharitis,		
		preseptal		
		cellulitis,		
		 cellullus.	the state of the s	




		hemangioma, dermoid, ptosis, entropion, lid lag, lagopthalmos- part 4		
S A T	Dermatology (Lect) Describe the etiology, microbiology, pathogenesis and clinical presentations and diagnostic features of common viral infections of the skin in adults and children	Paediatrics (SDL)PE7.5 Observe the correct technique of breast feeding and distinguish right from wrong techniques	IA ENT (3)	
M O N W EE K 11	General Surgery (Lect)SU26.4 Invesigations and Management of Lung TUMOURS	Dermatology (Lect) Enumerate and describe the complications of leprosy and its management, including understanding disability and stigma.	Community Medicine (Integ teaching/Se minar/tutori als)CM 10.1 Describe the current status of Reproductive , maternal, newborn and	



			Child Health CM 10.2 Enumerate and describe the methods of screening high risk groups and common health problems (IT)	
T U E	Orthopaedics (Lect)OR6.1Des cribe and discuss the clinical features, investigations and principles of management of degenerative condition of spine (Cervical Spondylosis, Lumbar Spondylosis, PID)	General Medicine (Lect)IM10.3 Describe the pathophysiology and causes of pre renal ARF, renal and post renal ARF IM10.4 Describe the evolution, natural history and treatment of ARF	OBGY (Lect)13.1 discuss the physiology of normal labour mechanism of labour monitoring of labour including partogram conduct of labour pain relief principles of induction and acceleration of labour management of 3rd stage of labour	



W E D	OBGY(Integ teaching/Semi nar/tutorials)O G1.1 define and discuss birth rate maternal mortality and mobilityOG1.2 define and discuss perinatal mortality and mobidity including perinatal and neonatal mortality and morbidity auditOG1.3 define and discuss stillbirth and abortion	ENT (SDL) EN3.1 Observe and describe the indications for and steps involved in the performance of Otomicroscopic examination in a simulated environment	Community Medicine (SDL)CM 9.7 Enumerate the sources of vital statistics including census, SRS,NFHS, NSSO etc (SDL)	
T H U R	ENT (Integ teaching/Semi nar/tutorials) AN38.3 Describe anatomical basis of recurrent laryngeal nerve injury	General Medicine (Integ teaching/Seminar /tutorials)IM10.1 O Describe and discuss the association between CKD glycemia and hypertension IM10.11 Describe and discuss the relationship	Ophthalmolo gy (Lect)OP2.1 Enumerate the causes, describe and discuss the aetiology, clinical presentation s and diagnostic features of	



		between CAD risk	common	
		factors and CKD	conditions of	
		and in dialysis	the	
		IM10.14Generate	lid and	
		a differential	adnexa	
		diagnosis and	including	
		prioritise based	Hordeolum	
		on clinical	externum/	
		features that	internum,	
		suggest a specific	blepharitis,	
		aetiology	preseptal	
			cellulitis,	
			dacryocystiti	
			s,	
			hemangioma	
			, dermoid,	
			ptosis,	
			entropion,	
			lid lag,	
			lagopthalmo	
			s-part-5	
FR Radiolog	y(Inte	Ophthalmology	Forensic	
l g		(Integ	Medicine &	
teaching	/Semi	teaching/Seminar	Toxicology(L	
nar/tuto	rials).R	/tutorials)OP2.3	ect) -	
D1.11.De	escribe	Demonstrate	FM2.25	
preparat	ion of	under supervision	Electrical &	
patient f	or	clinical	Lightening	
commor	1	procedures	injuries	
imaging		performed in the		
procedu	res	lid including: bells		
		phenomenon,		
		assessment of		
		entropion/		
		ectropion,		
		perform the		
		regurgitation test		



		of lacrimal sac. massage technique in cong. dacryocystitis, and trichiatic cilia removal by epilation-Part 1		
S A T	Psychiatry (Lect) PS1.2- Describe components of communicatio n, PS2.1-Define stress and describe its components and causes, PS2.2-Time management, Circadian cycle and diets role in stress management	Paediatrics (SDL)PE9.4 Elicit document and present an appropriate nutritional history and perform a dietary recall	IA CM (3)	
M O N W EE K 12	General Surgery (Lect))SU27.1 Describe the etiopathogene sis, clinical features,occlus ive arterial disease	Dermatology (SDL)3 Identify eczema and differentiate it from lichenification and changes of aging	Community Medicine (Integ teaching/Se minar/tutori als)CM 10.5 Describe Integrated Managemen	



			t of Neonatal and Childhood Illness (IMNCI) and other existing Programs. (SGD)	
T U E	Orthopaedics (Lect)OR12.1D escribe and discuss the clinical features, investigations and principles of management of Congenital and acquired malformations and deformities of: a. limbs and spine - Scoliosis and spinal bifida b. Congenital dislocation of Hip,Torticollis, c. congenital talipes equino varus	General Medicine (Lect)IM9.14Desc ribe the national programs for anemia prevention IM9.18Describe the precautions required necessary when performing a blood transfusion IM9.21Determine the need for specialist consultation	OBGY (Lect)OG25.1 describe and discuss the causes of primary and secondary amenorrhea its investigation and the principles of management	



W	OBGY(Integ		ENT (SDL) EN3.2	Community	
E D	teaching/Semi		Observe and	Medicine	
ט	nar/tutorials)O		describe the	(SDL)CM	
	G5.1 describe		indications for	10.4	
	discuss and		and steps	Describe the	
	identify pre-		involved in the	reproductive	
	existing		performance of	, maternal,	
	medical		diagnostic nasal	newborn &	
	disorders and		Endoscopy	child health	
	discuss their			(RMCH);	
	management			child survival	
	discuss			and safe	
	evidence-			motherhood	
	based			interventions	
	intrapartum			CM 10.5	
	careOG5.2			Describe	
	determine			Universal	
	maternal high			Immunizatio	
	risk factors and			n Program	
	verify			(SDL)	
	immunization				
	statusOG8.1				
	enumerate				
	describe and				
	discuss the				
	objectives of				
	antinatal care				
	assessment of				
	period of				
	gestation				
	screening for				
	high-risk				
	factors				



Т	ENT (Integ	General Medicine	Ophthalmolo	
H U	teaching/Semi	(Integ	gy (Integ	
R	nar/tutorials)	teaching/Seminar	teaching/Se	
	AN39.2 Explain	/tutorials)IM10.1	minar/tutori	
	the anatomical	8Identify the ECG	als)OP2.3	
	basis of	findings in	Demonstrate	
	hypoglossal	hyperkalemia	under	
	nerve palsy	IM10.19Enumera	supervision	
		te the indications	clinical	
		and describe the	procedures	
		findings in renal	performed in	
		ultrasound	the	
			lid including:	
			bells	
			phenomeno	
			n,	
			assessment	
			of	
			entropion/	
			ectropion,	
			perform the	
			regurgitation	
			test of	
			lacrimal sac.	
			massage	
			technique in	
			cong.	
			-	
			-	
			dacryocystiti s, and trichiatic cilia removal by epilation- part-2	



FR	Radiology(Inte g teaching/Semi nar/tutorials).C hest xray interpretation	Ophthalmology (SDL)OP2.7 Classify the various types of orbital tumours. Differentiate the symptoms and signs of the presentation of various types of ocular tumours -part 1	Forensic Medicine & Toxicology(In teg teaching/Se minar/tutori als) - FM1.9 Forensic Radiology -2	
S A T	Psychiatry (Lect) PS2.3- Learning, Memory, emotions; PS2.4- Personality development & motivation; PS2.5- Normality & Abnormality	Paediatrics (SDL)PE15.6 Demonstrate the steps of inserting an IV cannula in a model	IA FMT (3)	
M O N W EE K 13	General Surgery (Lect)SU27.1 Describe pathophysiolog y, clinical features, Investigations of TAO	Dermatology (Lect) Enumerate the indications and describe the pharmacology, administration and adverse reaction of pharmacotherapi es for various classes of leprosy based on national	Community Medicine (Integ teaching/Se minar/tutori als)CM 12.1 Define and describe the concept of Geriatric services CM12.2 Describe	



			1 1.1	
		guidelines	health	
			problems of	
			aged	
			population	
			CM 12.3	
			Describe the	
			prevention	
			of health	
			problems of	
			aged	
			population	
			CM 12.4	
			Describe	
			National	
			program for	
			elderly (IT)	
Т	Orthopaedics	General Medicine	OG 27.1	
U E	(Lect)OR5.1Des	(Lect)IM10.15Des	describe and	
-	cribe and	cribe the	discuss the	
	discuss the	appropriate	etiology,	
	aetiopathogen	diagnostic work	pathology,	
	esis, clinical	up based on the	clinical	
	features,	presumed	features, dd,	
	investigations	aetiology	investigation	
	and principles	IM10.16Enumerat	management	
	of	e the indications	and long	
	management	for and interpret	term	
	of various	the results of :	implications	
	inflammatory	renal function	of STD	
	disorder of	tests, calcium,		
	joints	phosphorus, PTH,		
		urine electrolytes,		
		osmolality, Anion		
		gap		
		IM10.17Describe		
		and calculate		
		indices of renal		



		function based on available laboratories including FENa (Fractional Excretion of Sodium) and CrCl (Creatinine Clearance)		
W E D	OBGY(Integ teaching/Semi nar/tutorials) OBGY (Lect)OG17.3 describe and discuss the clinical features diagnosis and management of mastitis and breast abscess	ENT (SDL) EN3.3 Observe and describe the indications for and steps involved in the performance of Rigid/Flexible Laryngoscopy	Community Medicine (SDL)CM 7.4 Define, calculate and interpret morbidity and mortality indicators based on given set of data MCH indicators (SDL)	



Т	ENT (Integ	General Medicine	Ophthalmolo	
Н	teaching/Semi	(Integ	gy	
U R	nar/tutorials)	teaching/Seminar	(Lect)OP2.7	
'\	AN40.1	/tutorials)IM10.2	Classify the	
	Describe &	5 Identify and	various types	
	identify the	describe the	of orbital	
	parts, blood	priorities in the	tumours.	
	supply and	management of	Differentiate	
	nerve supply of	ARF including	the	
	external ear	diet, volume	symptoms	
		management,	and signs of	
		alteration in	the	
		doses of drugs,	presentation	
		monitoring and	of various	
		indications for	types of	
		dialysis	ocular	
		IM10.26 Describe	tumours-part	
		and discuss	2 TED	
		supportive		
		therapy in CKD		
		including diet,		
		anti		
		hypertensives,		
		glycemic therapy,		
		dyslipidemia,		
		anemia,		
		hyperkalemia,		
		hyperphosphate		
		mia and		
		secondary		
		hyperparathyroidi		
		sm		



FR I	Radiology(Inte g teaching/Semi nar/tutorials)	Ophthalmology (Integ teaching/Seminar /tutorials)OP2.4 Describe the aetiology, clinical presentation. Discuss the complications and management of orbital cellulitis	Forensic Medicine & Toxicology(L ect) -FM3.6 Medicolegal aspects of injury -1	
S A T	Psychiatry (Lect): PS3.1- History and contribution of psychiatry; PS3.2- Signs & symptoms of CMD; PS3.6- Biopsychosocia I causation of mental illness; PS3.12- Psychosis Vs non Psychosis	Paediatrics (SDL)PE18.4 Provide intra- natal care and conduct a normal delivery in a simulated environment	IA OPHTHALMO LOGY (4)	
M O N W EE K 14	General Surgery (Lect)SU27.3 Describe clinical features, vasospastic disorders	Dermatology (SDL)4 Enumerate and describe the complications of leprosy and its management, including understanding disability and stigma.	Community Medicine (Integ teaching/Se minar/tutori als)CM 10.8 Describe the physiology, clinical management and principles of	



			adolescent health including ARSH (S)	
T U E	Orthopaedics (Lect)OR10.1D escribe and discuss the aetiopathogen esis, clinical features, Investigations and principles of management of benign and malignant bone tumours and pathological fractures	General Medicine (Lect)IM10.27 Describe and discuss the indications for renal dialysis IM10.28 Describe and discuss the indications for renal replacement therapy IM10.29 Describe discuss and communicate the ethical and legal issues involved in renal replacement therapy	OBGY (Lect)OG9.4 discuss the clinical features laboratory investigation s ultrasonogra phy differential diagnosis principles of management and follow- up of gestational trophoblastic neoplasms	
W E D	OBGY(Integ teaching/Semi nar/tutorials)O G11.1 describe the etiopathology clinical features diagnosis and investigations complications	ENT (SDL) EN3.4 Observe and describe the indications for and steps involved in the removal of foreign bodies from ear nose & throat	Community Medicine (Lect)CM 10.4 Describe the reproductive , maternal, newborn & child health (RMCH); child survival	



	principles of management of multiple pregnancies		and safe motherhood interventions CM 10.5 Describe Universal Immunizatio n Program (SDL)	
T H U R	ENT (Integ teaching/Semi nar/tutorials) AN40.2 Describe & demonstrate the boundaries, contents, relations and functional anatomy of middle ear and auditory tube	General Medicine (Integ teaching/Seminar /tutorials)IM11.2 Describe and discuss the epidemiology and pathogenesis and risk factors and clinical evolution of type 1 diabetes IM11.4Describe and discuss the genetic background and the influence of the environment on diabetes	Ophthalmolo gy (Integ teaching/Se minar/tutori als)OP2.5 Describe the clinical features on ocular examination and management of a patient with cavernous sinus thrombosis	
FR	Radiology(Inte g teaching/Semi nar/tutorials).R D1.7.Enumerat e indications for various common radiological investigations,	Ophthalmology (SDL)OP2.6 Enumerate the causes and describe the differentiating features, and clinical features and management of proptosis	Forensic Medicine & Toxicology(In teg teaching/Se minar/tutori als) -FM14.4 Age Certificate -1	



S A T	choose the most appropriate and cost effective method and interpret findings in common conditions pertaining to disorder in Pediatrics Psychiatry (Lect):PS19.1-Community Psychiatry-	Orthopaedics (Integ teaching/Seminar /tutorials)IM24.1	IA ENT (4)	
	National mental health Programme	principles of physical and social rehabilitation, functional assessment, role of physiotherapy and occupational therapy in the management of disability in the elderly		



M O N W EE K 15	General Surgery (Lect)SUSU27.3 Investigations and management	Dermatology (Lect) Enumerate, describe and identify lepra reactions and supportive	Community Medicine (Integ teaching/Se minar/tutori als)CM 13.1	
	of vasospastic disorders	measures and therapy of lepra reactions	Define and describe the concept of Disaster management CM13.2	
			Describe disaster management cycle CM 13.3 Describe	
			man made disasters in the world and in India CM 13.4	
			Describe the details of the National Disaster management Authority	
T U E	Orthopaedics (Lect)OR7.1Des cribe and discuss the aetiopathogen esis, clinical features,	General Medicine (Lect)IM11.5 Describe and discuss the pathogenesis and temporal evolution of	(SGD) OBGY (Lect)OG17.1 describe and discuss the physiology of lactationOG1 7.2 counsel	



Phone - 044/71565100, Web: kims.edu.in, Email: principal@kims.edu.in

investigation and principles of management of metabolic bone disorders in particular osteoporosis, osteomalacia, rickets, Paget's disease

microvascular and macrovascular complications of diabetes IM11.6 Describe and discuss the pathogenesis and precipitating factors, recognition and management of diabetic emergencies IM11.9 Describe and recognise the clinical features of patients who present with a diabetic emergency IM11.10 Generate a differential diagnosis and prioritise based on clinical features that suggest a specific aetiology

in a simulated environment care of the breast importance and the technique of breastfeedin



W E D	OBGY(Integ teaching/Semi nar/tutorials)O G 12.5 describe the clinical features detection effect of pregnancy on the disease	ENT (SDL) EN3.5 Observe and describe the indications for and steps involved in the surgical procedures in ear, nose & throat	Community Medicine (Integ teaching/Se minar/tutori als)CM13.2 Describe disaster management cycle for	
	and impact of the disease on pregnancy complications and management of urinary tract infection in pregnancy		various diaster (S)	
T H U R	teaching/Seminar/tutorials) AN40.3 Describe the features of internal ear	General Medicine (Integ teaching/Seminar /tutorials)IM11.1 6Discuss and describe the pharmacologic therapies for diabetes their indications, contraindications, adverse reactions and interactions IM11.17Outline a therapeutic approach to therapy of T2Diabetes based	Ophthalmolo gy (Lect)OP2.8 List the investigation s helpful in diagnosis of orbital tumors. Enumerate the indications for appropriate referral	



		on presentation, severity and complications in a cost effective manner		
FR	Radiology(Inte g teaching/Semi nar/tutorials)-Stroke protocol	Ophthalmology (Integ teaching/Seminar /tutorials)PA36.1 Describe the etiology, genetics, pathogenesis, pathology, presentation, sequelae and complications of retinoblastoma	Forensic Medicine & Toxicology(L ect) - FM3.30,3.31, 3.33 Medicolegal aspects of injury -2 & torture	
S A T	Psychiatry (Lect): PS19.3- Legal and Ethical issues in psychiatry	Orthopaedics (Integ teaching/Seminar /tutorials)FM3.12 Regional Injuries Describeanddiscu ssinjuriesrelatedt ofallfromheightan d vehicularinjuries— PrimaryandSecon daryimpact,Secon	IA CM (4)	



		dary injuries, crush syndrome, railway spine.		
M O N W EE K 16	General Surgery (Lect)SU27.4 Describe the types of gangrene and evaluation	Dermatology (SDL)5 Identify and distinguish fixed drug eruptions and Steven Johnson syndrome from other skin lesions	Community Medicine (Integ teaching/Se minar/tutori als)CM!4.1 Define and classify hospital waste CM 14.2 Describe various methods of treatment of hospital waste CM 14.3 Describe laws related to hospital waste management (IT)	



T U E	Orthopaedics (SDL)OR1.6Part icipate as a member in the team for closed reduction of shoulder dislocation / hip dislocation / knee dislocation	General Medicine (Lect)IM11.14 Recognise the presentation of hypoglycaemia and outline the principles on its therapy IM11.15Recognis e the presentation of diabetic emergencies and outline the principles of therapy IM11.22Enumerat e the causes of hypoglycaemia and describe the counter hormone response and the initial approach	OBGY (SDL)OG18.4 describe the principles of resuscitation of the newborn and enumerate the common problems encountered	
W E D	OBGY(Integ teaching/Semi nar/tutorials)OG32.2Enumerate the causes of postmenopaus al bleeding and	initial approach and treatment ENT (Lect) EN4.31 Describe the clinical features, investigations and principles of management of trauma to the face & neck	Community Medicine (Integ teaching/Se minar/tutori als)CM!4.1 Define and classify	
	describe its management3 4.1 describe and discuss the		hospital waste CM 14.2 Describe	



	pathology classification staging and principles of management of endometrial cancer		various methods of treatment of hospital waste CM 14.3 Describe laws related to hospital waste management (SGD)	
T H U R	ENT (Integ teaching/Semi nar/tutorials) AN40.4 Explain anatomical basis of otitis externa and otitis media	General Medicine (SDL)IM11.18Desc ribe and discuss the pharmacology, indications, adverse reactions and interactions of drugs used in the prevention and treatment of target organ damage and complications of Type II Diabetes including neuropathy, nephropathy, retinopathy, hypertension, dyslipidemia and cardiovascular disease	Ophthalmolo gy (Integ teaching/Se minar/tutori als)OP3.3 Describe the aetiology, pathophysiol ogy, ocular features, differential diagnosis, complication s. and management of various causes of conjunctivitis -part 1	



FR	Padiology/Lost\		Onhthalmology	Forensic	
	Radiology(Lect)		Ophthalmology		
	-		(SDL)OP3.3	Medicine &	
	RD1.8.Enumer		Describe the	Toxicology(In	
	ate indications		aetiology,	teg	
	for various		pathophysiology,	teaching/Se	
	common		ocular features,	minar/tutori	
	radiological		differential	als) - FM14.4	
	investigations,		diagnosis,	Age	
	choose the		complications.	Certificate -2	
	most		and management		
	appropriate		of various causes		
	and cost		of		
	effective		conjunctivitis-part		
	method and		2-ophthalmia		
	interpret		neonatorum		
	findings in				
	common				
	conditions				
	pertaining to				
	common				
	malignancies				
S	Anesthesiology		Orthopaedics	IA FMT (4)	
A	(Lect) CODE -		(Integ		
Т	AS 1.		teaching/Seminar		
	Evolution of		/tutorials)PM5.1E		
	anaesthesiolog		numerate the		
	y in modern		indications and		
	era.		describe the		
	At the end of		principles of		
	session student		amputation		
	must be able				
	to describe				
	1.1. Various				
	developments				
	in ancient &				
1		1			
	modern				



	1.2. People who contributed in evolution of anaesthesia. 1.3. Roles of anaesthesiologi sts. 1.4.Ethics related to anesthesia. 1.5. Anaesthesi a as a career			
M O N W EE K 17	General Surgery (Lect)SU27.4 Approch to management of Amputations	Dermatology (Lect) Classify and grade eczema	Community Medicine (Integ teaching/Se minar/tutori als)CM 6.2 Describe and discuss the principles and demonstrate the methods of collection, classification, analysis, interpretatio n and presentation of statistical data (T)	



Т	Orthopaedics	General Medicine	OBGY	
U E	(SDL)OR2.11De	(Lect)IM11.23Des	(SDL)OG16.3	
	scribe and	cribe the	describe and	
	discuss the	precipitating	discuss the	
	aetiopathogen	causes,	causes	
	esis,	pathophysiology,	clinical	
	mechanism of	recognition,	features	
	injury, clinical	clinical features,	diagnosis	
	features,	diagnosis,	investigation	
	investigations	stabilisation and	s monitoring	
	and principles	management of	of fetal	
	of	diabetic	wellbeing	
	management	ketoacidosis	including	
	of (a)	IM11.24Describe	ultrasound	
	Fracture	the precipitating	and fetal	
	patella (b)	causes,	Doppler	
	Fracture distal	pathophysiology,	principles of	
	femur (c)	recognition,	management	
	Fracture	clinical features,	prevention	
	proximal tibia	diagnosis,	and	
	with special	stabilisation and	counselling	
	focus on	management of	in	
	neurovascular	Hyperosmolar	intrauterine	
	injury and	non ketotic state	growth	
	compartment		retardation	
	syndrome			



W	OBGY(Integ	ENT (Lect) EN4.32	Community	
E D	teaching/Semi	Describe the	Medicine	
0	nar/tutorials)2	clinical features,	(Integ	
	3.1 describe	investigations and	teaching/Se	
	and discuss the	principles of	minar/tutori	
	physiology of	management of	als)CM6.3	
	puberty	nasopharyngeal	Describe,	
	features of	Angiofibroma	discuss and	
	abnormal		demonstrate	
	puberty		the	
	common		application	
	problems and		of	
	their		elementary	
	management		statistical	
	23.2 discuss		methods	
	the causes of		including	
	delayed		test of	
	puberty		significance	
	features		in various	
	investigation		study	
	and		designs (T)	
	management			
	of common			
	causes 23.3			
	discuss the			
	causes of			
	precocious			
	puberty			



T H	ENT (Integ	General Medicine	Ophthalmolo	
U	teaching/Semi	(Integ IM12.2	gy	
R	nar/tutorials)	Describe and	(Lect)OP3.4	
	AN40.5 Explain	discuss the	Describe the	
	anatomical	genetic basis of	aetiology,	
	basis of	some forms of	pathophysiol	
	myringotomy	thyroid	ogy, ocular	
		dysfunction	features,	
		IM12.3	differential	
		Describe and	diagnosis,	
		discuss the	complication	
		physiology of the	s and	
		hypothalamopitui	management	
		tary - thyroid axis,	of trachoma.	
		principles of		
		thyroid function		
		testing and		
		alterations in		
		physiologic		
		function		
		IM12.4		
		Describe and		
		discuss the		
		principles of		
		radio iodine		
		uptake in the		
		diagnosis of		
		thyroid disorders		
FR	Radiology(Lect)	Ophthalmology	Forensic	
I	-Head trauma	(Integ	Medicine &	
		teaching/Seminar	Toxicology(L	
		/tutorials) Orbit	ect) - FM2.4	
		Seminar	THOA	
			,FM2.26starv	
			ation	



S A T	Anesthesiology (Lect) CODE - AS 2. Pre operative evaluation & medication. 2.1. Importance of pre operative evaluation & medication in patients posted for surgery. 2.2. History eliciting. Demonstration & documentation of clinical examination. 2.3. Lab investigation necessities.	Orthopaedics (Integ teaching/Seminar /tutorials)AN50.4 Explain the anatomical basis of Scoliosis, Lordosis, Prolapsed disc, Spondylolisthesis & Spina bifida	IA CM (5)	
M O N W EE K 18	General Surgery (Lect)SU27.5 Describe the applied anatomy of venous system of lower limb	Dermatology (Lect) Enumerate the indications and describe the pharmacology, indications and adverse reactions of drugs used in the treatment of eczema	Community Medicine (Integ teaching/Se minar/tutori als) CM 6.4 Enumerate, discuss and demonstrate Common sampling techniques, simple	



			statistical methods, frequency distribution, measures of central tendency and dispersion (T)	
T U E	Orthopaedics (SDL)OR2.12De	General Medicine (Lect)IM12.12Des	OBGY (SDL)OG18.1	
	scribe and	cribe and discuss	describe and	
	discuss the aetiopathogen	the iodisation programs of the	discuss the assessment	
	esis, clinical	government of	of maturity	
	features,	India	of the	
	investigations	IM12.13Describe	newborn,	
	and principles	the	diagnosis of	
	of	pharmacology,	birth	
	management	indications,	asphyxia,	
	of Fracture	adverse reaction,	principles of	
	shaft of femur	interactions of	resuscitation	
	in all age	thyroxine and	, common	
	groups and the	antithyroid drugs	problemsOG	
	recognition	IM12.15Describe	18.2	
	and	and discuss the	demonstrate	
	management	indications of	the steps of	
	of fat	thionamide	neonatal 	
	embolism as a	therapy, radio	resuscitation	
	complication	iodine therapy	in a	
		and surgery in the	simulated	
		management of thyrotoxicosis	environment OG18.3	
		thyrotoxicosis	describe and	
			discuss the	
			diagnosis of	



W E D	OBGY (SDL) 12.8 describe the mechanism fetal complications diagnosis and management of iso immunisation in pregnancy	ENT (Lect) EN4.34 Describe the clinical features, investigations and principles of management of Tumors of Maxilla	birth asphyxiaOG1 8.4 describe the principles of resuscitation of the newborn and enumerate the common problems encountered Community Medicine (Integ teaching/Se minar/tutori als) CM 7.4 Define and interpret morbidity and mortality indicators based on given set of data MCH indicators (S)	
T H U R	ENT (Integ teaching/Semi nar/tutorials) PY10.13 Describe and discuss perception of smell and taste sensation	General Medicine (Integ teaching/Seminar /tutorials)IM13.4 Describe the natural history, presentation, course, complications and	Ophthalmolo gy (Integ teaching/Se minar/tutori als)PH1.58 Describe drugs used in Ocular disorders	



		cause of death for common cancers		
FR I	Radiology(Lect) -CHEST emergencies	Ophthalmology (SDL)OP3.5 Describe the aetiology, pathophysiology, ocular features, differential diagnosis, complications and management of vernal catarrh	Forensic Medicine & Toxicology(In teg teaching/Se minar/tutori als) - FM14.16 Drunkenness - 1	



S	Anesthesiology	Orthopaedics	IA CM (6)
A			IA CIVI (U)
Т	(Lect) CODE -	(Integ	
	AS 3.	teaching/Seminar	
	General	/tutorials)PM7.5E	
	Anaesthesia.	numerate the	
	At the end of	indications and	
	session	identify the	
	students must	common mobility	
	know	aids and	
	3.1.	appliances, wheel	
	Pharmacokinet	chairs	
	ics &		
	pharmacodyna		
	mics of		
	premedication		
	drugs,		
	analgesics,seda		
	tives, induction		
	agents, muscle		
	relaxants,		
	reversal		
	agents.		
	3.2. Anatomy		
	of airway &		
	implications of		
	general		
	anesthesia.		
	3.3.Principles		
	of induction &		
	maintainence		
	of GA.		
	3.4. Oberve &		
	maintain		
	functions of		
	vital organs.		
	3.5. Monitoring		
	of anaesthesia.		



	3.6. Day care anesthesia. 3.7. Anaesthesia outside operating room.			
M O N W EE K 19	General Surgery (Lect)SU27.6 Describe pathophysiolog y, clinical features,Varico se veins	Dermatology (Lect) Enumerate and describe the various skin changes in Vitamin B complex deficiency	Community Medicine (Integ teaching/Se minar/tutori als)CM10.4 Describe the reproductive , maternal, newborn & child health (RMCH); child survival and safe	



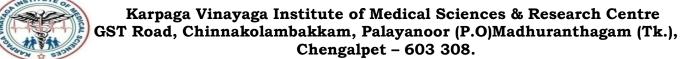
			motherhood interventions - ANC,INC, PNC (S)	
T U E	Orthopaedics (SDL)OR2.13De scribe and discuss the aetiopathogen esis, clinical features, Investigation and principles of management of: (a) Fracture both bones leg (b) Calcaneus (c) Small bones of foot	General Medicine (Lect)IM13.5 Describe the common issues encountered in patients at the end of life and principles of management IM13.6 Describe and distinguish the difference between curative and palliative care in patients with cancer	OBGY (SDL)16.1 discuss the causes prevention diagnosis management appropriate use of blood and blood products in post partum hemorrhage 16.2 describe and discuss uterine inversion causes prevention diagnosis and management	
W E D	OBGY (SDL)OG26.2 describe the causes prevention and clinical features principles of	ENT (Lect) EN4.35 Describe the clinical features, investigations and principles of management of Tumors of Nasopharynx	Community Medicine (Integ teaching/Se minar/tutori als)CM10.4 Describe the reproductive	



of ge injur fistu			, maternal, newborn & child health (RMCH); child survival and safe motherhood interventions - Newborn care, Infected newborn,Bre astfeeding, (S)	
H teac nar/ PY10 Describing discurrence anat and a path	cribe and uss tional omy of ear auditory ways sysiology of	General Medicine(SDL)IM 13.12 Describe the indications and interpret the results of Chest X Ray, mammogram, skin and tissue biopsies and tumor markers used in common cancers IM13.13 Describe and assess pain and suffering objectively in a patient with cancer	Ophthalmolo gy (Lect)OP3.6 Describe the aetiology, pathophysiol ogy, ocular features, differential diagnosis, complication s and management of pterygium	



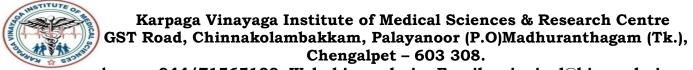
	5 11 1		_	
FR I	Radiology	Ophthalmology	Forensic	
'	(Lect)-	(Integ	Medicine &	
	RD1.9.Describe	teaching/Seminar	Toxicology(In	
	the role of	/tutorials)OP3.7	teg	
	Interventional	Describe the	teaching/Se	
	Radiology in	aetiology,	minar/tutori	
	common	pathophysiology,	als) -	
	clinical	ocular features,	FM14.16	
	conditions	differential	Drunkenness	
		diagnosis,	- 2	
		complications and		
		management of		
		symblepharon		
S	Anesthesiology	Orthopaedics	IA OPHTH (5)	
A	(Lect) CODE -	(Integ	, ,	
Т	AS 4.	teaching/Seminar		
	Regional	/tutorials)PA33.3		
	Anaesthesia.	Classify and		
	At the end of	describe the		
	session	etiology,		
	students must	pathogenesis,		
	be able to	manifestations,		
	know about	radiologic and		
	4.1. Anatomy	morphologic		
	corellating	features and		
	brachial plexus,	complications and		
	spinal cord,	metastases of soft		
	lumbar plexus	tissue tumors		
	and peripheral			
	nerves.			
	4.2. Principles			
	& indications			
	of regional			
	anaesthesia.			
	4.3. Various			
	regional			
	anaesthesia.			



	4.4. Pharmacology of drugs & adjuvants used in regional anesthesia. 4.5.Necessity of Caudal block in children. 4.6.Peripheral nerve blocks.			
M O N W EE K 20	AETCOM 3.1 MODULE The Foundations Of Communicatio ns General Surgery -1 hr Introductory small group session	AETCOM 3.1 MODULE GENERAL MEDICINE Demonstrate ability to communicate to patients in a patient, respectful, non threatening, non- judgmental and empathetic manner-FOCUSED SMALL GROUP SESSION 2HRS 1PM TO 3PM	AETCOM 3.1 MODULE GENERAL MEDICINE Demonstrate ability to communicat e to patients in a patient, respectful, non threatening, non- judgmental and empathetic manner- Skills Lab session -2	



Т	AETCOM	AETCOM Module	HRS 3 PM TO 5PM	
UE	Module 3.2 PAEDIATRICS: Case studies in bioethics - Disclosure of medical errors 1 HR	3.2 PAEDIATRICS: Case studies in bioethics - Disclosure of medical errors 1 HR	discuss the diameter of maternal pelvis and types 14.2 discuss the mechanism of normal labour describe the obstructed labour, clinical features and management	
W E D	OBGY 14.3 describe and discussrupture uterus causes diagnosis and management 14.4 describe and discuss the classification diagnosis management of abnormal labour	AETCOM Module 3.2 PAEDIATRICS: Case studies in bioethics - Disclosure of medical errors 1 HR	AETCOM Module 3.2 CM: Case studies in bioethics - Disclosure of medical errors 2 HRS 2PM TO 4PM	



Т	AETCOM -	AETCOM -	AETCOM -	
Н	GENERAL	FORENSIC	GENERAL	
U R	MEDICINE	MEDICINE	SURGERY	
'`	Module 3.3:	Module 3.3: The	Module 3.3:	
	The	foundations of	The	
	foundations of	communication -	foundations	
	communicatio	4 Identify,	of	
	n - 4	discuss and	communicati	
	Demonstrate	defend, medico-	on - 4	
	ability to	legal, socio-	Administer	
	communicate	cultural and	informed	
	to patients in a	ethical issues as	consent and	
	patient,	they pertain to	appropriatel	
	respectful, non	consent for	y address	
	threatening,	surgical	patient	
	non-	procedures 1PM	queries to a	
	judgmental	TO 3PM	patient	
	and		undergoing a	
	empathetic		surgical	
	manner		procedure in	
			a simulated	
			environment	
			3PM TO 5PM	
FR	AETCOM DVL	AETCOM	AETCOM	
I	Module 3.4:	GENERAL	COMMUNITY	
	Case studies in	MEDICINE	MEDICINE	
	bioethics -	Module 3.4: Case	Module 3.4:	
	Confidentiality.	studies in	Case studies	
	Identify,	bioethics -	in bioethics -	
	discuss and	Confidentiality.	Confidentiali	
	defend	Identify, discuss	ty. Identify,	
	medico-legal,	and defend	discuss and	
	socio-cultural	medico-legal,	defend	
	and ethical	socio-cultural and	medico-	
	issues as it	ethical issues as it	legal, socio-	
	pertains to	pertains to	cultural and	
	confidentiality	confidentiality in	ethical issues	

NAMIN A CONTROL OF THE PARTY OF

Karpaga Vinayaga Institute of Medical Sciences & Research Centre GST Road, Chinnakolambakkam, Palayanoor (P.O)Madhuranthagam (Tk.), Chengalpet - 603 308.

	in patient care 1 HR	patient care 1 HR	as it pertains to confidentialit y in patient care 1 HR	
S A T	AETCOM GENERAL MEDICINE Module 3.4: Case studies in bioethics - Confidentiality. Identify, discuss and defend medico-legal, socio-cultural and ethical issues as it pertains to confidentiality in patient care 1 HR	AETCOM GENERAL MEDICINE Module 3.4: Case studies in bioethics - Confidentiality. Identify, discuss and defend medico-legal, socio-cultural and ethical issues as it pertains to confidentiality in patient care 1 HR	IA ENT (5)	
M O N W EE K 21	General Surgery (Lect)SU27.6In vestigations and principles of management of Varicose veins	Dermatology (Lect)Enumerate the cutaneous features of hypo/hyper- thyroidism	Community Medicine (Integ teaching/Se minar/tutori als)CM10.4 Describe the reproductive , maternal, newborn & child health	



T U E	Orthopaedics (SDL)OR2.14De scribe and discuss the aetiopathogen esis, clinical features, Investigation and principles of management of ankle fractures	General Medicine (Lect)IM13.14 Describe the indications for surgery, radiation and chemotherapy for common malignancies IM13.15 Describe the need, tests involved, their utility in the prevention of	(RMCH); child survival and safe motherhood interventions -Low birth weight, KMC, Infant feeding,grow th monitoring (S) OBGY (SDL)16.2 describe and discuss uterine inversion causes prevention diagnosis and management	
		common malignancies		
W E D	OBGY (SDL)OG33.4 enumerate the methods to prevent cancer of cervix including visual inspection with Acetic	ENT (Lect) EN4.36 Describe the clinical features, investigations and principles of management of diseases of the Salivary glands	Community Medicine (Integ teaching/Se minar/tutori als)CM10.4 Describe the reproductive , maternal,	



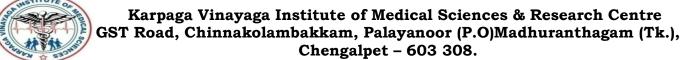
	Acid(VIA) visual inspection of cervix with Lugol's iodine(VILI) Pap smear and colposcopy		newborn & child health (RMCH); child survival and safe motherhood interventions -Child health problems, policies and legislations (S)	
T H U R	ENT (Integ teaching/Semi nar/tutorials) PY10.16 Describe and discuss pathophysiolog y of deafness. Describe hearing tests	General Medicine (Integ teaching/Seminar /tutorials)IM13.1 6 Demonstrate an understanding and needs and preferences of patients when choosing curative and palliative therapy IM13.17 Describe and enumerate the indications, use, side effects of narcotics in pain alleviation in patients with cancer IM13.18 Describe and discuss the ethical and the medico legal issues involved in	Ophthalmolo gy (Integ teaching/Se minar/tutori als)Conjuncti va -seminar	



					1
			end of life care		
			IM13.19 Describe		
			the therapies		
			used in alleviating		
			suffering in		
			patients at the		
			end of life		
FR	Radiology		Ophthalmology	Forensic	
1	(Lect)-		(SDL)OP4.1	Medicine &	
	Enumerate the		Enumerate,	Toxicology(In	
	various		describe and	teg	
			discuss the types	teaching/Se	
	radiological		and causes of		
	procedures and its use			minar/tutori	
	and its use		corneal	als) - FM14.1	
			ulceration-part 1	& FM14.10	
				Injury	
				Certificate	



S	Anesthesiology	Orthopaedics	IA FMT (5)
A T	(Lect) CODE -	(Integ	
'	AS. 5. Post	teaching/Seminar	
	anaesthesia	/tutorials)IM7.13	
	recovery,	Perform a	
	Intensive care	systematic	
	mangement,	examination of all	
	Pain	joints, muscle and	
	management.	skin that will	
	At the end of	establish the	
	session	diagnosis and	
	students must	severity of	
	be able to	disease	
	know the		
	5.1. principals		
	of monitoring		
	& resuscitation		
	in recovery.		
	5.2. Common		
	complications		
	encountered in		
	recovery.		
	5.3. Basics of		
	Intensive care		
	management &		
	pharmacology		
	of emergency		
	drugs.		
	5.4. Contents		
	of crash cart.		
	5.5. Basics of		
	pain		
	management		
	and		
	pharmacology		
	of drugs used		
	in it.		

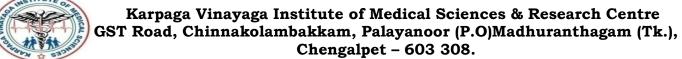


M O N	FOR	
	NEXT	
	HALF	
	SEE	
	SHEE	
	T 2	

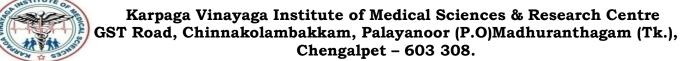
(CBME TIME TABLE (PROFESSIONAL YEAR 3 PART I)									
	BATCH: 2019-20									
D	8.30AM TO	9.	12.	1.00 PM TO	2.00PM	COL				
A	9.30AM	30	30	2.00PM	TO	OR				
Y		A	P		3.30PM	COD				
&		M	M			ING				
		\mathbf{T}	T							
D		0	0							
A		12	1.0							
T		.3	0							
E		0P	P							
		M	M (



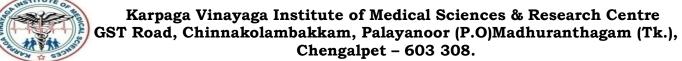
		L	lu			
		U	nc			
		N	h)			
			11)			
		C				
		H				
		12				
		.3				
		0				
		_				
		to				
		1.				
		00				
		p				
		m				
М	General Surgery			Psychiatry (Lect):	Communit	Genera
ON	(Lect/SGT)			PS3.7, PS3.8,PS3.10,	y Medicine	I
W EE	27.6Investigations			PS3.11-	, (Lect)CM	Medici
K 1	andprinciples of			DELIRIUM AND	11.1	ne
	management of			DEMENTIA	Enumerate	
	DVT				and	
					describe	
					the	
					presenting	
					features of	
					patients	
					with	
					occupation	
					al illness	
					including	
					agriculture	
					CM 11.3	
					Enumerate	
					and	
					describe	
					specific	



		<u> </u>			
				occupation	
				al health	
				hazards,	
				their	
				risk factors	
				and	
				preventive	
				measures	
				CM11.5	
				Describe	
				occupation	
				al	
				disorders	
				of health	
				profession	
				als and	
				their	
				prevention	
				&	
				manageme	
				nt (L)	
TU	General Surgery		General Medicine	OBGY(Inte	Genera
E	(Integteaching/Se		(Lect)IM14.1	g	1
	minar/tutorials)SU		Define and measure	teaching/S	Surger
	27.2 Demonstrate		obesity as it relates to	eminar/tut	У
	the correct		the Indian population	orials) 9.1	
	examination of the		IM14.2	classify	
	vascular system		Describe and discuss	define and	
	andenumerate and		the aetiology of	discuss the	
	describe the		obesity including	manageme	
	investigation of		modifiable and non-	nt of	
	vascular disease		modifiable risk	abortion	
			factors and	including	
			secondary causes	threatened	
			IM14.3	incomplete	
			Describe and discuss	inevitable	
			the monogenic forms	missed and	



	of obesity	septic	
	IM14.4	9.2	
	Describe and discuss	describe	
	the impact of	the steps	
	environmental	and	
	factors including	observe in	
	eating habits, food,	the the	
	work, environment	performan	
	and physical activity	ce of an	
	on the incidence of	MTP	
	obesity	evacuation	
		OG 20.1	
		enumerate	
		the	
		indications	
		and	
		describe	
		and discuss	
		the legal	
		aspects	
		indications	
		methods	
		for first	
		and	
		second	
		trimester	
		MTP	
		complicati	
		ons and	
		manageme	
		nt of	
		complicati	
		ons of	
		medical	
		terminatio	
		n of	
		pregnancy	

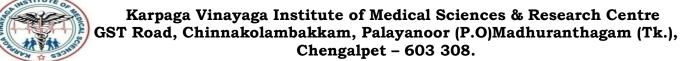


				OG20.2 in	
				а	
				simulated	
				environme	
				nt	
				administer	
				informed	
				consent to	
				a person	
				wishing to	
				undergo	
				medical	
				terminatio	
				n of	
				pregnancy	
				OG20.3	
				discuss	
				preconcept	
				ion and	
				prenatal	
				Diagnostic	
				techniques	
				(PC &	
				PNDT) act	
				1994 and	
				its	
				amendme	
14/			50 IT / .	nts	0.0.014
W ED	Respiratory		ENT (Integ	Anesthesio	OBGY
	Medicine (Lect)CT		teaching/Seminar/tut	logy (Lect)	
	1.1,1.2,1.4		orials) CM3.1	6. Fluid	
	epidemiology of		Describe the health	Managem	
	tuberculosis,		hazards of air, water,	ent. 6.1.	
	pathogenesis, drug resistance.		noise, radiation and	Indication of pro	
	resistance.		pollution.	of pre	
				operative fluid	
				iiuiu	

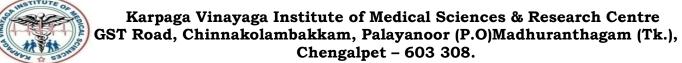
			therapy. 6.2. Types of crystalloids . 6.3. Types of colloids.	
TH	Paediatrics (Integ teaching/Seminar/tutorials) PE6.2 Describe the physical, physiological and psychological changes during adolescence (Puberty)	Orthopaedics (Integ teaching/Seminar/tut orials) OR 1.1 Describe and discuss the Principles of prehospital care and Casuality management of a trauma victim including principles of triage	Ophthalmo logy (Lect)OP4. 1 Enumerate , describe and discuss the types and causes of corneal ulceration-part 2(PUK)	Paediat rics
FRI	Psychiatry (Lect): PS 3.7,PS3.8,PS3.10,P S3.11 - OTHER ORGANIC PSYCHIATRIC DISORDERS	Ophthalmology (Integ teaching/Seminar/tut orials)OP4.1 Enumerate, describe and discuss the types and causes of corneal ulceration-Part 3(Neurotropic&Neur oparalytic)	Forensic Medicine & Toxicology(Lect) - FM2.11 to FM2.14 Medicoleg al Autopsy - 1	Orthop aedics
SA T	ENT (Lect) EN4.37 Describe the clinical features, investigations and principles of management of	Paediatrics (Lect) PE6.6 Discuss the common Adolescent eating disorders (Anorexia Nervosa, Bulimia)	IA OPHTH	Forensi c Medici ne & Toxicol ogy



	Ludwig's angina			
M ON W EE K 2	General Surgery (Lect)SU27.7 Describe pathophysiology, clinical features,Lymph edema	Psychiatry (Lect): PS4.1,PS4.3, PS4.4,PS4.6,PS4.7- ALCOHOL USE DISORDERS	Communit y Medicine (Lect)CM 11.2 Describe the role, benefits and functioning of the employees state insurance scheme CM 11.4 Describe the principles of ergonomic s in health preservatio n (L)	Comm unity Medici ne
TU E	General Surgery (Integ teaching/Seminar/ tutorials)SU27.7Pa thophysiology, clinical featurelymphangiti s	General Medicine (Lect)IM14.5 Describe and discuss the natural history of obesity and its complications IM14.13Describe and enumerate the indications, pharmacology and	OBGY(Inte g teaching/S eminar/tut orials) OG 20.1 enumerate the indications and	Dermat ology



side effects of describe pharmacotherapy for and discuss the legal obesity IM14.14Describe and aspects enumerate the indications indications and side methods effects of bariatric for first surgery and IM14.15Describe and second enumerate and trimester **MTP** educate patients, health care workers complicati and the public on ons and measures to prevent manageme obesity and promote nt of a healthy lifestyle complicati ons of medical terminatio n of pregnancy OG20.2 in a simulated environme nt administer informed consent to a person wishing to undergo medical terminatio n of pregnancy OG20.3



				discuss	
				preconcept	
				ion and	
				prenatal	
				Diagnostic	
				techniques	
				(PC &	
				PNDT) act	
				1994 and	
				its	
				amendme	
				nts	
W	Respiratory		ENT (Integ	Anesthesio	Psychia
ED	Medicine (Integ		teaching/Seminar/tut	logy (Integ	try
	teaching/Seminar/		orials) DE4.1 Discuss	teaching/S	,
	tutorials) PH 1.44		the prevalence of oral	eminar/tut	
	First line		cancer and	orials) 2.	
	antitubercular		enumerate the	Intravenou	
	dugs, their		common types of	s Access.	
	mechanisms of		cancer that can affect	2.1.	
	action, side effects		tissues of the oral	Indication	
	and doses		cavity	for IV	
				access 2.2.	
				Peripheral	
				venous	
				access. 2.3.	
				Different	
				Sizes of IV	
				cannula.	
				2.4.	
				Demonstra	
				tion &	
				insertion in	
				Maniquin.	
				2.5. Cutline	
				of central	
1				venous	

			access	
TH	Paediatrics (Integ teaching/Seminar/tutorials) PE7.1 Awareness on the cultural beliefs and practices of breast feeding	Orthopaedics (Integ teaching/Seminar/tut orials)OR 1.2Describe and discuss the aetiopathogenesis, clinical features, investigations, and principles of management of shock	Ophthalmo logy (Integ teaching/S eminar/tut orials)OP4. 2 Enumerate and discuss the differential diagnosis of infective keratitis-part-1(viral)	Respira tory Medici ne
FRI	Psychiatry (Lect): PS5.1,PS5.2,PS5.3, PS5.5,PS5.6 - SCHIZOPHRENIA	Ophthalmology (Integ teaching/Seminar/tut orials)OP4.2 Enumerate and discuss the differential diagnosis of infective keratitis- part 2(Bacterial&Protozoal)	Forensic Medicine & Toxicology(Integ teaching/S eminar/tut orials) - FM14.15 Sexualt assault victim examinatio n -1	Otorhi nolary ngolog y/ENT

ANNIN A CONTROL OF THE CONTROL OF TH

Karpaga Vinayaga Institute of Medical Sciences & Research Centre GST Road, Chinnakolambakkam, Palayanoor (P.O)Madhuranthagam (Tk.), Chengalpet – 603 308.

SA T	ENT (Lect) EN4.41 Describe the clinical features, investigations and principles of management of Acute & chronic abscesses in relation to Pharynx	Paediatrics (Lect)PE7.3 Describe the composition and types of breast milk and discuss the differences between cow's milk and Human milk	IA ENT	Ophtha Imolog y
M ON W EE K 3	General Surgery (Lect).SU27.7SU27. 7Pathophysiology, clinical featurelymphoma	Psychiatry (Lect):PS5.1,PS5.2,PS 5.3 ,PS5.5,PS5.6- Other Psychotic disorders	Communit y Medicine (Lect)CM 16.1 Define and describe the concept of Health planning 16.2 Describe planning cycle (L)	Radiodi agnosis & Radiot herapy
TU	GeneralSurgery(Int egteaching/Semina r/tutorials)SU28.10 SU27.8 Demonstrate the correct examination of the lymphatic system	General Medicine (Lect)IM15.3 Describe and discuss the physiologic effects of acute blood and volume loss IM15.6 Distinguish between upper and lower gastrointestinal bleeding based on the clinical features IM15.8 Generate a differential diagnosis based on the	OBGY(Inte g teaching/S eminar/tut orials)OG3 1.1 describe and discuss the etiology classificati on clinical features diagnosis	Anesth esiolog y



		presenting symptoms and clinical features and prioritise based on the most likely diagnosis	investigati ons principles of manageme nt and preventive aspects of prolapse uterus
WED	Respiratory Medicine (Integ teaching/Seminar/ tutorials) PH 1.45 Dugs used in MDR and XDR Tuberculosis	ENT (Integ teaching/Seminar/tut orials) DE4.2 Discuss the role of etiological factors in the formation of precancerous /cancerous lesions	Anesthesio logy (Integ teaching/S eminar/tut orials) 2. Cardio Pulmonary Resuscitati on. 2.1. Importanc e Of CPR. 2.2. Demonstra te steps of CPR as per current AHA guidelines. 2.3. Perform under supervisio n. 2.4. Roles in CPR. 2.5. Simulated

STATUTE OF THE O

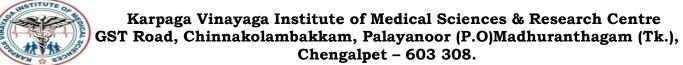
Karpaga Vinayaga Institute of Medical Sciences & Research Centre GST Road, Chinnakolambakkam, Palayanoor (P.O)Madhuranthagam (Tk.), Chengalpet – 603 308.

			case scenario	
TH UR	Paediatrics (Integ teaching/Seminar/tutorials)PE9.1 Describe the age related nutritional needs of infants, children and adolescents including micronutrients and vitamins	Orthopaedics (Integ teaching/Seminar/tut orials)OR 1.5 Describe and discuss the aetiopathogenesis, clinical features, investigations, and principles of management of dislocation of major joints, shoulder, knee, hip	Ophthalmo logy (Lect)OP4. 2 Enumerate and discuss the differential diagnosis of infective keratitis-part3(Fung al)	
FRI	Psychiatry (Integ teaching/Seminar/tutorials): PS4.1,PS4.3, PS4.4,PS4.6, PS4.7-Nicotine and CNS stimulant drugs	Ophthalmology (Integ teaching/Seminar/tut orials)OP4.3 Enumerate the causes of corneal edema-part 1	Forensic Medicine & Toxicology(Lect) - FM2.15 to FM2.17 Medicoleg al Autopsy - 2	
SA T	ENT (Lect) EN4.43 Describe the clinical features, investigations and principles of management of Acute & Chronic	Paediatrics (Lect)PE10.1 Define and describe the etio- pathogenesis, classify including WHO classification, clinical features,	IA CM	

ANNIN A ON THE STATE OF THE STA

Karpaga Vinayaga Institute of Medical Sciences & Research Centre GST Road, Chinnakolambakkam, Palayanoor (P.O)Madhuranthagam (Tk.), Chengalpet - 603 308.

	Laryngitis	complication and management of Severe Acute Malnourishment (SAM) and Moderate Acute Malnutrition (MAM)		
M ON W EE K 4	General Surgery (Lect)SUSU28.1 Describe pathophysiology, clinical features, Investigations and principles of management of Hernias	Psychiatry (Lect): PS6.1,PS62,PS6.3, PS6.4,PS6.6,PS6.7- DEPRESSION	Communit y Medicine (Lect)CM 16.3 Describe Health manageme nt techniques (L)	
TUE	General (Integeaching/Sem inar/tutorials)SUS U28.2 Demonstrate the correct technique to examine the patient withhernia and identify different types of hernias	General Medicine (Lect)IM15.10 Enumerate the indications for endoscopy, colonoscopy and other imaging procedures in the investigation of Upper GI bleeding	OBGY(Inte g teaching/S eminar/tut orials)34.4 operative gynaecolog y understan d and describe the the technique and complicati ons dilation and curettage cervical	



hit	
	opsy
ab	odominal
hy hy	rsterecto
l my	У
l my	yomecto
l m	y surgery
for	r ovarian
tu tu	mors
sta	aging
lar lar	parotom
y v	vaginal vaginal
hy	rsterecto
my	
for	thergills
op	peration
	paroscop
V	
hy	rsterosco
py	
	anageme
	of
pc pc	stoperat
ive	· · · · · · ·
	mplicati
on	
	nesthesio
FD	gy (Integ
	aching/S
	ninar/tut
	ials) 3.
	dvanced
	rdiac life
	pport.
fluid aspiration. functional changes, 3.3	
	itients
	ed for
	CLS. 3.2.

SEWIN TO SE VIOLENTIA DE LA CONTROL DE LA CO

Karpaga Vinayaga Institute of Medical Sciences & Research Centre GST Road, Chinnakolambakkam, Palayanoor (P.O)Madhuranthagam (Tk.), Chengalpet - 603 308.

	reaction and sensitivity testing.	and rehabilitation of hearing loss in the elderly	Demonstra te steps of ACLS. 3.3. Perform under supervisio n. 3.4. Roles in ACLS. 3.5. Simulated case scenario	
TH	Paediatrics (Integ teaching/Seminar/tutorials)PE14.1 Discuss the risk factors, clinical features, diagnosis and management of Lead Poisoning	Orthopaedics (Integ teaching/Seminar/tut orials) OR 2.1Describe and discuss the mechanism of Injury, clinical features, investigations and plan management of fracture of clavicle	Ophthalmo logy (Integ teaching/S eminar/tut orials)OP4. 3 Enumerate the causes of corneal edemapart 2-corneal opacity	
FRI	Psychiatry (Integ teaching/Seminar/tutorials): PS4.1,PS4.3, PS4.4,PS4.6, PS4.7-Opioid and CNS depressant drugs	Ophthalmology (Integ teaching/Seminar/tut orials)OP4.4 Enumerate the causes and discuss the management of dry eye	Forensic Medicine & Toxicology(Integ teaching/S eminar/tut orials) FM14.15 Sexualt assault victim	



			examinatio n -2
SA T	ENT (Lect) EN4.44 Describe the clinical features, investigations and principles of management of Benign lesions of the vocal cord	Paediatrics (Lect) PE13.12 Describe the causes, clinical features, diagnosis and management of Ca Deficiency	IA FMT
M ON W EE K 5	General Surgery (Lect)SU28.3 Describe causes, clinical features, complications of peritonitis	Psychiatry (Lect): PS7.1,PS7.2,PS7.3,PS7 .4,PS7.6,PS7.7- BIPOLAR DISORDER	Communit y Medicine (Lect) CM 16.4 Describe health planning in India and National policies related to health and health planning CM 17.4 Describe National policies related to health and health planning and millennium

Karpag GST Road,

Karpaga Vinayaga Institute of Medical Sciences & Research Centre GST Road, Chinnakolambakkam, Palayanoor (P.O)Madhuranthagam (Tk.), Chengalpet – 603 308.

			developme nt goals (L)
TUE	General Surgery (Integteaching/Se minar/tutorials)SU 28.3 complications and principles of mangament of peritonitis	General Medicine (Lect)IM15.14 Describe and enumerate the indications, pharmacology and side effects of pharmacotherapy of pressors used in the treatment of Upper GI bleed IM15.15 Describe and enumerate the indications, pharmacology and side effects of pharmacotherapy of acid peptic disease including Helicobacter pylori IM15.16 Enumerate the indications for endoscopic interventions and Surgery IM15.17 Determine appropriate level of specialist consultation	OBGY(Inte g teaching/S eminar/tut orials) 15.2 observe and assist in the performan ce of an episiotomy and demonstra te the correct suturing technique of an episiotomy , assist in operative obstetrics cases including forceps and breech delivery
W ED	Respiratory Medicine (Lect)CT 1.14,CT 1.15,CT1.18 Treatment of TB,	ENT (Integ teaching/Seminar/tut orials) PE14.2 Discuss the risk factors, clinical features,	Anesthesio logy (Seminar) 4. Neuromus

TUTUTE OCCUPANTA ASSESSMENT OF THE PROPERTY OF

Karpaga Vinayaga Institute of Medical Sciences & Research Centre GST Road, Chinnakolambakkam, Palayanoor (P.O)Madhuranthagam (Tk.), Chengalpet - 603 308.

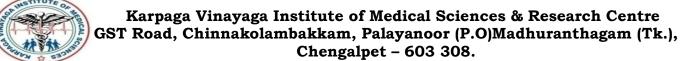
TH UR	Paediatrics (Integ teaching/Seminar/tutorials) PE11.1	Diagnosis and management of Kerosene ingestion Orthopaedics (Integ teaching/Seminar/tut orials)OR2.2 Describe	cular Physiology . 4.1. Neuromus cular Junction, 4.2. Transmissi on of impulses, 4.3. Action of Neuromus cular blocking agents. Ophthalmo logy (Lect)OP4.	
	Describe the common etiology, clinical features and management of obesity in children	and discuss the mechanism of Injury, clinical features, investigations and plan management of fractures of proximal humerus	5 Enumerate the causes of corneal blindness	
FRI	Psychiatry (Integ teaching/Seminar/tutorials): PS4.1,PS4.3, PS4.4,PS4.6, PS4.7-Hallucinogens and Inhalant drugs	Ophthalmology (Integ teaching/Seminar/tut orials)OP9.4 Enumerate, describe and discuss the causes of avoidable blindness and the National Programs for Control of Blindness	Forensic Medicine & Toxicology(Lect) - FM3.22 Impotence & FM3.23 Sterility	



AS A SALES OF THE SALES OF THE

Karpaga Vinayaga Institute of Medical Sciences & Research Centre GST Road, Chinnakolambakkam, Palayanoor (P.O)Madhuranthagam (Tk.), Chengalpet - 603 308.

			principles (L)	
TUE	GeneralSurgery(Int egteaching/Semina r/tutorials).SU28.4 Diagnosis and management of intra abdominal bscess	General Medicine (Integ teaching/Seminar/tut orials)IM15.11 Develop, document and present a treatment plan that includes fluid resuscitation, blood and blood component transfusion, and specific therapy for arresting blood loss IM15.12 Enumerate the indications for whole blood, component and platelet transfusion and describe the clinical features and management of a mismatched transfusion IM15.13 Observe cross matching and blood / blood component transfusion	OBGY(Inte g teaching/S eminar/tut orials)OG1 9.1 desOG19.2 council in a simulated environme nt contracept ion and tubal sterilizatio nOG19.3 observe assist in the performan ce of tubal ligationOG 19.4 enumerate the indications for describe the steps in and	
			insert and remove an intrauterin	



			e device in a simulated environme nt
WED	Respiratory Medicine (Integ teaching/Seminar/ tutorials) PH 6.8 Spirometry Technique and interpretation.	ENT (Integ teaching/Seminar/tut orials) PE28.1 Discuss the etio-pathogenesis, clinical features and management of Naso pharyngitis	Anesthesio logy (Integ teaching/S eminar/tut orials) 5. Basics of Mechanica I Ventilaton . 5.1. Indications for mechanical ventilation. 5.2. Modes of ventilation. 5.3. Parameter s of ventilation

TH	Paediatrics (Integ	Orthopaedics (Integ	Ophthalmo	
UR	teaching/Seminar/		-	
		teaching/Seminar/tut	logy (Integ	
	tutorials) PE12.6	orials)OR2.4 Describe	teaching/S	
	Discuss the RDA,	and discuss the	eminar/tut	
	dietary sources of	mechanism of injury,	orials)OP9.	
	Vitamin D and	clinical features,	4	
	their role in health	investigations and	Enumerate	
	and disease	principles of	, describe	
		management of	and discuss	
		fracture of shaft of	the causes	
		humerus and	of	
		intercondylar fracture	avoidable	
		humerus with	blindness	
		emphasis on	and the	
		neurovasular deficit	National	
			Programs	
			for Control	
			of	
			Blindness	
			(including	
			vision	
			2020)-part	
			2-DBCS	
FRI	Psychiatry (Integ	Ophthalmology	Forensic	
	teaching/Seminar/	(Integ	Medicine	
	tutorials):PS14.1,P	teaching/Seminar/tut	&	
	\$14.2,P\$14.3,P\$14.	orials)IM24.15	Toxicology(
	5,PS14.6- Autistic	Describe and discuss	Integ	
	Spectrum	the	teaching/S	
	Disorders	aetiopathogenesis,	eminar/tut	
	Districts	clinical presentation,	orials)FM1	
		identification,	4.14	
			Sexualt	
		functional changes,		
		acute care,	assault	
		stabilization,	accused	
		management and	examinatio	
		rehabilitation of	n -1	

		vision and visual loss		
		in the		
		elderly		
SA	ENT (Lect) EN4.46	Paediatrics (Lect)	IA ENT	
Т	Describe the	PE13.1 Discuss the		
	clinical features,	RDA, dietary sources		
	investigations and	of Iron and their role		
	principles of	in health and disease		
	management of			
	Malignancy of the			
	Larynx &			
N.4	Hypopharynx	D 11 (001)		
M ON	General Surgery	Psychiatry (SDL):	Communit	
W	(SGT/Seminar)SU2	PS19.6-	y Medicine	
EE	5.4 Counsel the patient and obtain	Disaster Mental Health	(Lect) CM17.5	
K 7	informed consent	пеанн	Describe	
	for treatment		health care	
	ofmalignant		delivery in	
	conditions of the		India (L)	
	breast			
TU	General Surgery	General Medicine	OBGY(Inte	
E	(Integ	(Integ	g	
	teaching/Seminar/	teaching/Seminar/tut	teaching/S	
	tutorials)SU28.4	orials)	eminar/tut	
	INVESTIGATIONS	IM16.6 Distinguish	orials)OG3	
	AND Management	between diarrhea	0.2	
	of mesenteric	and dysentery based	enumerate	
	cyst, and other	on clinical features	the causes	
	cystic swellings of	IM16.7 Generate a	and	

	abdomen	differential diagnosis based on the presenting symptoms and clinical features and prioritise based on the most likely diagnosis IM16.8 Choose and interpret diagnostic tests based on the clinical diagnosis including complete blood count, and stool examination	describe the investigati ons and manageme nt of hyperandr ogenism
WED	Respiratory Medicine(SDL) Recent advances in TB	ENT (Integ teaching/Seminar/tut orials) PE28.2 Discuss the etio-pathogenesis of Pharyngo Tonsillitis	Anesthesio logy (Integ teaching/S eminar/tut orials) 6. Respirator y Emergenci es. 6.1. Recogoniti on of hypoxic events and its manageme nt. 6.2. Laryngospa sm & Bronchosp asm. 6.3. Pnemothor ax. 6.4.

STATISTICAL STATES

Karpaga Vinayaga Institute of Medical Sciences & Research Centre GST Road, Chinnakolambakkam, Palayanoor (P.O)Madhuranthagam (Tk.), Chengalpet - 603 308.

			Hemothara x. 6.5. Flail Chest. 6.6. Demonstra tion & Maintanen ce of Airway in these situations.	
TH	Paediatrics (Integ teaching/Seminar/tutorials)PE15.1 Discuss the fluid and electrolyte requirement in health and disease	Orthopaedics (Integ teaching/Seminar/tut orials) OR 2.5 Describe and discuss the aetiopathogenesis, clinical features, mechanism of injury, investigation & principles of management of fractures of both bones forearm and Galeazzi and Monteggia injury	Ophthalmo logy (Lect)OP4. 6 Enumerate the indications and the types of keratoplast y	
FRI	Psychiatry (Integ teaching/Seminar/tutorials):PS14.1,PS14.2,PS14.3,PS14.5,PS14.6-Attention Deficit Hyperactive Disorders	Ophthalmology (Integ teaching/Seminar/tut orials)OP4.7 Enumerate the indications and describe the methods of tarsorraphy	Forensic Medicine & Toxicology(Integ teaching/S eminar/tut orials) FM14.14 Sexualt assault accused examinatio	



				n - 2	
SA T	ENT (Lect) EN4.47 Describe the clinical features, investigations and principles of management of Stridor		Paediatrics (Lect) PE16.1 Explain the components of Integrated Management of Neonatal and Childhood Illnesses (IMNCI) guidelines and method of Risk stratification 18.1 List and explain the components, plan, outcome of Reproductive Child Health (RCH) program and appraise its monitoring and evaluation	IA CM	
M ON W EE K 8	General Surgery (Integ teaching/Seminar/ tutorials SU28.4 INVESTIGATIONS AND Management of Retroperitoneal Tumours		Psychiatry (SDL): Reproductive Mental Health	Communit y Medicine (Lect) CM17.5 Describe health care delivery in India (L)	



TU	General Surgery	General Medicine	OBGY(Inte
E	(Integ	(Integ	g
	teaching/Seminar/	teaching/Seminar/tut	teaching/S
	tutorials)SUSU28.5	orials) IM16.11	eminar/tut
	Describe the	Enumerate the	orials)OG2
	applied Anatomy	indications for stool	9.1
	and physiology of	cultures and blood	describe
	esophagus	cultures in patients	and discuss
		with acute diarrhea	the
		IM16.12 Enumerate	etiology
		and discuss the	pathology
		indications for further	clinical
		investigations	features
		including antibodies,	differential
		colonoscopy,	diagnosis
		diagnostic imaging	investigati
		and biopsy in the	ons
		diagnosis of chronic	principles
		diarrhea	of
		IM16.3 Describe and	manageme
		discuss the chronic	nt
		effects of diarrhea	complicati
		including	ons of
		malabsorption	fibroid
			uterus
W ED	Respiratory	ENT (Integ	Anesthesio
	Medicine (Lect)CT	teaching/Seminar/tut	logy (SDL).
	1.7. HIV TB,	orials) PE28.3 Discuss	Biomedical
	Diabetes TB, Drug	the clinical features	waste
	resistant TB,	and management of	manageme
		Pharyngo Tonsillitis	nt &
			colour
			coding.

NAME OF STREET OF STREET

Karpaga Vinayaga Institute of Medical Sciences & Research Centre GST Road, Chinnakolambakkam, Palayanoor (P.O)Madhuranthagam (Tk.), Chengalpet - 603 308.

TU	D 1: 1: /: /	<u> </u>			
TH UR	Paediatrics (Integ		Orthopaedics (Integ	Ophthalmo	
	teaching/Seminar/		teaching/Seminar/tut	logy (Integ	
	tutorials)PE17.1		orials)OR 2.6	teaching/S	
	State the vision		Describe and discuss	eminar/tut	
	and outline the		the	orials)OP4.	
	goals, strategies		aetiopathogenesis,	9 Describe	
	and plan of action		mechanism of injury,	and discuss	
	of NHM and other		clinical features,	the	
	important national		investigations and	importanc	
	programs		principles of	e and	
	pertaining to		management of	protocols	
	maternal and child		fractures of distal	involved in	
	health including		radius	eye	
	RMNCH A+, RBSK,			donation	
	RKSK, JSSK mission			and eye	
	Indradhanush and			banking	
	ICDS			J	
FRI	Psychiatry (Integ		Ophthalmology	Forensic	
	teaching/Seminar/		(Integ	Medicine	
	tutorials):PS14.1,P		teaching/Seminar/tut	&	
	S14.2,PS14.3,PS14.		orials)-Cornea-	Toxicology(
	5,PS14.6- Specific		Seminar	Integ	
	Learning Disability			teaching/S	
	Learning Disastiney			eminar/tut	
				orials) -	
				FM1.9	
				Medical	
				Certificates	
SA	ENT (Lect) EN4.52		Paediatrics	IA FMT	
T	Describe the		(Lect)PE18.2 Explain	1/3 1911	
	Clinical features,		preventive		
			interventions for		
	Investigations and principles of		child survival and safe		
	principles of				
1		<u> </u>	matharhaed		
	management of		motherhood		
			motherhood		

M General Surgery (Integ teaching/Seminar/ K9 tutorials)SUSU28.6 Describe the clinical features, investigations and principles of management of benign diseases of esophagus	Psychiatry (SDL): Culture Bound Syndromes	Communit y Medicine (Integ teaching/S eminar/tut orials)CM 17.3 Describe primary health care, its componen ts and principles (S)	
TU (Integ teaching/Seminar/tutorials)SUSU28.6 Descrclinical features, investigations of malignant diseases of oesophagus	General Medicine (SDL)IM16.13 Describe and enumerate the indications, pharmacology and side effects of pharmacotherapy for parasitic causes of diarrhea IM16.14 Describe and enumerate the indications, pharmacology and side effects of pharmacotherapy for bacterial and viral diarrhea	OBGY(Inte g teaching/S eminar/tut orials)34.3 describe and discuss the pathology classificati on staging clinical features differential diagnosis investigati on manageme nt of gestational trophoblas tic disease	

NAME OF STREET O

Karpaga Vinayaga Institute of Medical Sciences & Research Centre GST Road, Chinnakolambakkam, Palayanoor (P.O)Madhuranthagam (Tk.), Chengalpet - 603 308.

WED	Respiratory Medicine (Integ teaching/Seminar/ tutorials)PH 1.32 Describe the mechanisms of action, types, doses, side effects, indications and contraindications of drugs used in bronchial asthma.	ENT (Integ teaching/Seminar/tut orials) PE28.4 Discuss the etio-pathogenesis, clinical features and management of Acute Otitis Media (AOM)	Anesthesio logy (Integ teaching/S eminar/tut orials) 7. Resuscitati on of polytraum a. 7.1. IV access. 7.2. Fluid & blood administra tion. 7.3. Airway access & manageme	
			nt.	
TH	Paediatrics (Integ teaching/Seminar/tutorials)PE19.1 Explain the components of the Universal Immunization Program and the National Immunization Program	Orthopaedics (Integ teaching/Seminar/tut orials) OR 2.16 Describe and discuss the mechanism of injury, clinical features, investigations and principles of management of open fractures with focus on secondary infection prevention and management	Ophthalmo logy (Lect)OP5. 1 Define, enumerate and describe the aetiology, associated systemic conditions, clinical features complicati ons indications for referral and	

			manageme nt of episcleritis	
FRI	Psychiatry (Integ teaching/Seminar/tutorials)PS14.1,PS 14.2,PS14.3, PS14.5,PS14.6-Elimination Disorders	Ophthalmology (Integ teaching/Seminar/tut orials)OP5.2 Define, enumerate and describe the aetiology, associated systemic conditions, clinical features, complications, indications for referral and management of scleritis-	Forensic Medicine & Toxicology(Lect) - FM3.18 Virginity , FM3.19 to FM3.20 Pregnancy & FM3.24 Delivery	
SA T	ENT (Lect) EN4.53 Describe the clinical features, investigations and principles of management of HIV manifestations of the ENT	Paediatrics (Lect)PE20.1 Define the common neonatal nomenclatures including the classification and describe the characteristics of a Normal Term Neonate and High Risk Neonates	IA OPHTH	



M ON W EE K 10	General Surgery (Integ teaching/Seminar/ tutorialsSU286 Investigtions and mnagement of malignant tumours of oesophgus	Psychiatry (SDL): Sleep Disorders	Communit y Medicine (Integ teaching/S eminar/tut orials)CM 2.2 Describe the socio- cultural factors, family (types), its role in health and disease (L) CM(L)&(SD L)CM2.5 Describe poverty and social security measures and its	
			measures	



TU	Conoral Surgery	General Medicine	OPGV/Into
E	General Surgery		OBGY(Inte
	(Integ	(Integ	g
	teaching/Seminar/	teaching/Seminar/tut	teaching/S
	tutorialsSU28.7	orials)	eminar/tut
	Describe the	IM16.15 Distinguish	orials)OG1
	applied anatomy	based on the clinical	2.3 define
	and physiology of	presentation Crohn's	classify
	stomach	disease from	and
		Ulcerative Colitis	describe
		IM16.16 Describe and	the
		enumerate the	etiology,pa
		indications,	tho
		pharmacology and	physiology
		side effects of	,diagnosis,
		pharmacotherapy	investigati
		including	on
		immunotherapy	,criteria,
		IM16.17 Describe and	adverse
		enumerate the	effects on
		indications for	the mother
		surgery in	and foetus,
		inflammatory bowel	and the
		disease	manageme
			nt during
			pregnancy
			and labor
			,and
			complicati
			ons of
			diabetes in
W	Respiratory	ENT (Integ	pregnancy Anesthesio
ED	•		
	Medicine (Lect)CT	teaching/Seminar/tut	logy (Lect) 7. Blood &
	1.16 ,CT 1.13	orials) PE28.5 Discuss	
	Describe the	the etio-	Blood
	appropriate 	pathogenesis, clinical	Products.
	precautions,	features and	7.1.

NAME OF STREET O

Karpaga Vinayaga Institute of Medical Sciences & Research Centre GST Road, Chinnakolambakkam, Palayanoor (P.O)Madhuranthagam (Tk.), Chengalpet - 603 308.

	screening, testing and indications for chemoprophylaxis for contacts and exposed health care workers,BCG	management of Epiglottitis	Indication of blood transfusion . 7.2. Various blood products available for transfusion . 7.3. complicati ons of blood transfusion
UR	Paediatrics (Integ teaching/Seminar/ tutorials)PE20.9 Discuss the etiology, clinical features and management of Birth injuries	Orthopaedics (Integ teaching/Seminar/tut orials)OR 2.15 Plan and interpret the investigations to diagnose complications of fractures like malunion, non-union, infection, compartmental syndrome	Ophthalmo logy (Integ teaching/S eminar/tut orials)OP6. 1 Describe clinical signs of intraocular inflammati on and enumerate the features that distinguish granuloma tous from non- granuloma tous inflammati

			on. Identify acute iridocyclitis from chronic condition part 1	
FRI	Psychiatry (Integ teaching/Seminar/tutorials):PS18.2-Physical therapy-ECT and others	Ophthalmology (Integ teaching/Seminar/tut orials)OP6.1 Describe clinical signs of intraocular inflammation and enumerate the features that distinguish granulomatous from non-granulomatous inflammation. Identify acute iridocyclitis from chronic condition part 2(Granulomatous)	Forensic Medicine & Toxicology(Integ teaching/S eminar/tut orials) - FM1.9 MCCD	
SA T	ENT (Lect) EN4.42 Elicit, document and present a correct history, demonstrate and describe the clinical features, choose the correct investigation and describe the	Paediatrics (Lect)PE20.11 Discuss the clinical characteristics, complications and management of Low birth weight (preterm and Small for gestation)	IA ENT	



	principle management of hoarseness of voice			
M ON W EE K 11	General Surgery (Integ teaching/Seminar/ tutorials)SU28.8 Describe and discuss the aetiology, the clinical features, investigations and principles of management of congenitalhypertro phic pyloric stenosis	Psychiatry (Lect):PS8.1,PS8.2,PS 8.3, PS8.4,PS8.6,PS8.7- ANXIETY DISORDERS- GAD,PANIC, PHOBIC DISORDERS	Communit y Medicine (Integ teaching/S eminar/tut orials)CM3 .2 Describe concepts of safe and wholesom e water, sanitary sources of water, water purificatio n processes, water quality standards, concepts of water conservati on and rainwater harvesting (S)	



TUE	General Surgery (Integ teaching/Seminar/ tutorials)SU28.8Pe ptic ulcer disease	General Medicine (Integ teaching/Seminar/tut orials)IM17.1 Define and classify headache and describe the presenting features, precipitating factors, aggravating and relieving factors of various kinds of headache IM17.10 Enumerate the indications for emergency care admission and immediate supportive care in patients with headache	Forensic Medicine & Toxicology(SDL) - FM2.33 to FM2.34 Mass disaster & FM2.19 Anaestheti c and Operative Deaths	
WED	Respiratory Medicine (Integ teaching/Seminar/ tutorials)PH 1.32Describe the mechanism/s of action, types, doses, side effects, indications and contraindications of drugs used in COPD.	ENT (Integ teaching/Seminar/tut orials) PE28.6 Discuss the etio-pathogenesis, clinical features and management of Acute laryngo-trachea-bronchitis	Communit y Medicine (Integ teaching/S eminar/tut orials)CM3 .1 Describe the health hazards of air, noise, radiation and pollution (S)	

TH UR	Paediatrics (Integ teaching/Seminar/tutorials)PE20.16 Discuss the etiology, clinical features and management of Neonatal Sepsis	Orthopaedics (Integ teaching/Seminar/tut orials) OR 3.1 Describe and discuss the aetiopathogenesis, clinical features, investigations and principles of management of Bone and Joint infections a) Acute Osteomyelitis b) Subacute osteomyelitis c) Acute Suppurative arthritis d) Septic arthritis & HIV infection e) Spirochaetal infection f) Skeletal Tuberculosis	Ophthalmo logy (Lect)OP6. 1 Describe clinical signs of intraocular inflammati on and enumerate the features that distinguish granuloma tous from nongranuloma tous inflammati on. Identify acute iridocyclitis	
			acute	
FRI	Psychiatry (Integ teaching/Seminar/tutorials): PS18.3-Psychosocial intervention, Psychotherapy, Behavioural therapy and Rehabilitation	Ophthalmology (Integ teaching/Seminar/tut orials)OP6.2 Identify and distinguish acute iridocyclitis from chronic iridocyclitis	Forensic Medicine & Toxicology(Integ teaching/S eminar/tut orials) - FM1.9 medical/m	



				edicolegal certificates	
SA T	AETCOM FORENSIC MEDICINE Module 3.5: Case studies in bioethics - Fiduciary duty Background Identify, discuss and defend medico-legal, socio-cultural, professional and ethical issues as it pertains to the physician - patient relationship (including fiduciary duty) 1HR		Paediatrics (Lect)PE20.19 Discuss the etiology, clinical features and management of Neonatal hyperbilirubinemia	IA CM	
M ON W EE K 12	General Surgery (Integ teaching/Seminar/ tutorials28.8 Benign Tumours of Stomach		Psychiatry (Lect): PS9.1,PS9.2,PS9.3, PS9.4,PS9.6,PS9.7- STRESS RELATED DISORDERS	Communit y Medicine (Integ teaching/S eminar/tut orials)CM3 .4 Describe the concept of solid waste, human excreta and	

ANNIN A CONTROL OF THE CONTROL OF TH

Karpaga Vinayaga Institute of Medical Sciences & Research Centre GST Road, Chinnakolambakkam, Palayanoor (P.O)Madhuranthagam (Tk.), Chengalpet - 603 308.

			sewage disposal(S)	
TU	General Surgery (Integ teaching/Seminar/ tutorials)SU28.8Inv estigations for GOO	General Medicine (Integ teaching/Seminar/tut orials) IM17.11 Describe the indications, pharmacology, dose, side effects of abortive therapy in migraine IM17.12 Describe the indications, pharmacology, dose, side effects of prophylactic therapy in migraine	Forensic Medicine & Toxicology(SDL) - FM2.27, FM3.29 Infant deaths - 1	
WED	Respiratory Medicine (SDL) Bronchiectasis	ENT (Integ teaching/Seminar/tut orials) PE28.7 Discuss the etiology, clinical features and management of Stridor in children	Communit y Medicine (Integ teaching/S eminar/tut orials) CM3.5 Describe the standards of housing and the effect of housing on health(S)	

TH	Paediatrics (Integ	Orthopaedics (Integ	Onhthalma	
UR			Ophthalmo	
	teaching/Seminar/	teaching/Seminar/tut	logy (Integ	
	tutorials)PE21.2	orials) OR 13.1	teaching/S	
	Enumerate the	Participate in a team	eminar/tut	
	etio-pathogenesis,	for procedures in	orials)OP6.	
	clinical features,	patients and	4 Describe	
	complications and	demonstrating	and	
	management of	the ability to perform	distinguish	
	acute post-	on mannequins /	hyphema	
	streptococcal	simulated patients in	and	
	Glomerular	the	hypopyon	
	Nephritis in	following:		
	children	i. Above elbow		
		plaster		
		ii. Below knee plaster		
		iii. Above knee		
		plaster		
		iv. Thomas splint		
		v. splinting for long		
		bone fractures		
		vi. Strapping for		
		shoulder and clavicle		
		trauma		
FRI	Psychiatry (Integ	Ophthalmology	Forensic	
	teaching/Seminar/	(Integ	Medicine	
	tutorials): PS19.4-	teaching/Seminar/tut	&	
	MHCA, NDPS,	orials)OP6.9 Choose	Toxicology(
	PWD, NTA and	the correct local and	·	
			Integ	
	POCSO	systemic therapy for conditions of the	teaching/S	
			eminar/tut	
		anterior chamber and	orials) -	
		enumerate their	FM4.1 to	
		indications, adverse	FM4.6	
		events	Medical	
		and interactions	Ethics -1	



		1			
SA T	AETCOM GENERAL		Paediatrics	IA FMT	
	SURGERY Module		(Lect)PE23.4 Discuss		
	3.5: Case studies in		the etio-		
	bioethics -		pathogenesis, clinical		
	Fiduciary duty		presentation and		
	Background		management of		
	Identify, discuss		Acute Rheumatic		
	and defend		Fever in children		
	medico-legal,				
	socio-cultural,				
	professional and				
	ethical issues as it				
	pertains to the				
	physician - patient				
	relationship				
	(including				
	fiduciary duty) 1HR				
M	General Surgery		Psychiatry (Lect):	Communit	
ON	(Integ		PS10.1,PS10.2,PS10.3	y Medicine	
W EE	teaching/Seminar/		,PS10.4,PS10.6,PS10.	(Integ	
K	tutorials)SU28.8		7-	teaching/S	
13	MANAGEMENT OF		SOMATOFORM	eminar/tut	
	CarcinomaStomac		DISORDERS	orials)CM3	
	h			.8 Describe	
				the mode	
				of action,	
				application	
				cycle of	
				commonly	
				used	
				insecticide	
				s &	
				rodenticio	
				rodenticid es (S)	

ANNUA OF THE OF

Karpaga Vinayaga Institute of Medical Sciences & Research Centre GST Road, Chinnakolambakkam, Palayanoor (P.O)Madhuranthagam (Tk.), Chengalpet – 603 308.

TU E	General Surgery (Integ teaching/Seminar/ tutorials)SU28.8SU 28.9 Demonstrate the correct	General Medicine (Integ teaching/Seminar/tut orials) IM18.8 Describe and distinguish, based on	Forensic Medicine & Toxicology(SDL) - FM2.27,
	technique of examination of a patient with disorders of the stomach	the clinical presentation, the types of bladder dysfunction seen in CNS disease	FM3.29 Infant deaths - 2
WED	Respiratory Medicine (Integ teaching/Seminar/ tutorials)PH 1.33 Describe the mechanism of action, types, doses, side effects, indications and contraindications of the drugs used in cough (antitussives, expectorants/ mucolytics)	teaching/Seminar/tut orials) PE28.8 Discuss the types, clinical presentation, and management of foreign body aspiration in infants and children	Communit y Medicine (Integ teaching/S eminar/tut orials)CM 3.6 Describe the role of vectors in the causation of diseases. (S)
TH UR	Paediatrics (Integ teaching/Seminar/ tutorials)PE21.1 Enumerate the etio-pathogenesis, clinical features, complications and management of Urinary Tract infection in	Orthopaedics (Integ teaching/Seminar/tut orials) OR 11.1 Describe and discuss the aetiopathogenesis, clinical features, investigations and principles of management of	Ophthalmo logy (Lect)OP6. 7 Enumerate and discuss the aetiology, the clinical distinguishi

	ala il al va c	<u> </u>	n o vi n h o val va a vi va	10.00	
	children		peripheral nerve	ng	
			injuries in diseases	features of	
			like foot drop, wrist	various	
			drop, claw hand,	glaucomas	
			palsies of	associated	
			Radial, Ulnar,	with	
			Median, Lateral	shallow	
			Popliteal and Sciatic	and deep	
			Nerves	anterior	
				chamber.	
				Choose	
				appropriat	
				е	
				investigati	
				ons and	
				treatment	
				for	
				patients	
				with above	
				conditions.	
				part 1	
FRI	Psychiatry (Lect):		Ophthalmology	Forensic	
	PS10.1,PS10.2,PS1		(Integ	Medicine	
	0.3,PS10.4,PS10.6,		teaching/Seminar/tut	&	
	PS10.7-		orials)OP6.7	Toxicology(
	Dissociative,		Enumerate and	Integ	
	conversion and		discuss the aetiology,	teaching/S	
	factitious		the clinical	eminar/tut	
	DISORDERS		distinguishing	orials) -	
			features of various	FM4.7 to	
			glaucomas associated	FM4.12	
			with shallow and	Medical	
			deep	Ethics -2	
			anterior chamber.		
			Choose appropriate		
			investigations and		
			treatment		

TO THE TITUTE OF SECOND STATE OF SECOND STATE

Karpaga Vinayaga Institute of Medical Sciences & Research Centre GST Road, Chinnakolambakkam, Palayanoor (P.O)Madhuranthagam (Tk.), Chengalpet - 603 308.

		for patients with above conditions.part 2(congenital glaucoma)		
SA T	AETCOM FORENSIC MEDICINE Module 3.5: Case studies in bioethics - Fiduciary duty Background Identify, discuss and defend medico-legal, socio-cultural, professional and ethical issues as it pertains to the physician - patient relationship (including fiduciary duty) 1HR	Paediatrics (Lect) PE 7.6 Enumerate the baby friendly hospital initiatives	IA CM	
M ON W EE K 14	General Surgery (Integ teaching/Seminar/ tutorials)SU28.10S U28.10 Describe the applied anatomy of liver	Psychiatry (Lect)PS8.1, PS8.2,PS8.3,PS8.4, PS8.6,PS8.7-OCD AND IMPULSE CONTROL DISORDERS	Communit y Medicine (Integ teaching/S eminar/tut orials)CM 3.6 Discuss National	



TU	Constal Constant		Vector Borne disease Control Program (S)	
E	General Surgery (Integ teaching/Seminar/ tutorials)SU28.10D escribe the clinical features, Investigations and principles of management of liver abscess	General Medicine (Integ teaching/Seminar/tut orials)IM18.9 Choose and interpret the appropriate diagnostic and imaging test that will delineate the anatomy and underlying cause of the lesion IM18.10 Choose and interpret the appropriate diagnostic testing in young patients with a cerebrovascular accident (CVA) IM18.11 Describe the initial supportive management of a patient presenting with a cerebrovascular accident (CVA)	Forensic Medicine & Toxicology(Integ teaching/S eminar/tut orials) - FM14.19 OSPE & FM14.20 Dying Declaratio n certificate	



W ED	Respiratory Medicine (Integ		ENT (Integ teaching/Seminar/tut	Communit y Medicine	
	teaching/Seminar/		orials) PE31.1	(Integ	
	tutorials)IM 24.10		Describe the etio-	teaching/S	
	.Describe and		pathogenesis,	eminar/tut	
	discuss the		management and	orials)CM5	
	aetiopathogenesis,		prevention of Allergic	.1 Describe	
	clinical		Rhinitis in Children	the	
	presentation,			common	
	identification,			sources of	
	functional			various	
	changes, acute			nutrients	
	care, stabilization,			and special	
	management and			nutritional	
	rehabilitation of			requireme	
	COPD in the			nts	
	elderly.			according	
				to age, sex,	
				activity,	
				physiologic	
				al	
				conditions	
TII	D 1: 1 : /I :			(T)	
TH UR	Paediatrics (Integ		Orthopaedics (Integ	Ophthalmo	
	teaching/Seminar/		teaching/Seminar/tut	logy (Integ	
	tutorials)PE24.1		orials) OR 8.1	teaching/S	
	Discuss the etio-		Describe and discuss	eminar/tut	
	pathogenesis,		the	orials)OP8.	
	classification,		aetiopathogenesis,	1 Discuss	
	clinical		clinical features,	the	
	presentation and		assessment and	aetiology,	
	management of		principles of	pathology,	
	diarrheal diseases		management a	clinical	
	in children		patient with Post	features	
			Polio Residual	and	
			Paralysis	manageme	
				nt	

TO THE TITUTE OF THE POPULATION OF THE POPULATIO

Karpaga Vinayaga Institute of Medical Sciences & Research Centre GST Road, Chinnakolambakkam, Palayanoor (P.O)Madhuranthagam (Tk.), Chengalpet – 603 308.

			of vascular occlusions of the retina	
FRI	Psychiatry (Lect):PS11.1,PS11. 2,PS11.3,PS11.4,PS 11.6,PS11.7 PERSONALITY DISORDERS	Ophthalmology (Integ teaching/Seminar/tut orials)AN41.2 Describe the anatomical aspects of cataract, glaucoma & central retinal artery occlusion	Forensic Medicine & Toxicology(Integ teaching/S eminar/tut orials) - FM4.13 to FM4.18 Medical Ethics -3	
SA T	AETCOM GENERAL SURGERY Module 3.5: Case studies in bioethics - Fiduciary duty Background Identify, discuss and defend medico-legal, socio-cultural, professional and ethical issues as it pertains to the physician - patient relationship (including fiduciary duty) 1HR	Paediatrics (Lect)PE24.3 Discuss the physiological basis of ORT, types of ORS and the composition of various types of ORS	IA OPHTH	



М	General Surgery	Psychiatry	Communit	
ON	(Integ	(Lect):PS12.1,PS12.2,	y Medicine	
W	teaching/Seminar/	PS12.3,PS12.4,PS12.6	(Integ	
EE	tutorials)SU28.10D			
K 15		,PS12.7	teaching/S	
13	escribe the clinical	PSYCHOSOMATIC	eminar/tut	
	features,	DISORDERS	orials)CM	
	Investigations and		5.3 Define	
	principles of		and	
	management of		describe	
	hydatid disease,		common	
			nutrition	
			related	
			health	
			disorders	
			(including	
			macro-	
			PEM,	
			Micro-iron,	
			Zn, iodine,	
			Vit. A),	
			their	
			control	
			and	
			manageme	
			nt (S)	
TU	General Surgery	General Medicine	Forensic	
E	(Integ	(Integ	Medicine	
	teaching/Seminar/	teaching/Seminar/tut	&	
	tutorials)SU28.10D	orials) IM18.12	Toxicology(
	escribe the clinical	Enumerate the	Integ	
	features,	indications for and	teaching/S	
	Investigations and	describe acute	eminar/tut	
	principles of	therapy of non	orials) -	
	management of	hemorrhagic stroke	FM4.19 to	
	_	including the use of	FM4.19 to	
	liver injuries	<u> </u>		
		thrombolytic agents	Medical	
		IM18.13 Enumerate	Ethics -4	



		the indications for and describe the role of anti platelet agents in non hemorrhagic stroke		
WED	Respiratory Medicine (Integ teaching/Seminar/ tutorials)PE 28.19 Describe the etio- pathogenesis, clinical features, diagnosis, management and prevention of asthma in children	ENT (Integ teaching/Seminar/tut orials) PE31.3 Describe the etio-pathogenesis, clinical features and management of Atopic dermatitis in children	Communit y Medicine (Integ teaching/S eminar/tut orials)CM 5.6 numerate and discuss the National Nutrition Policy, important national nutritional Programs including the Integrated Child Developm ent Services Scheme (ICDS) etc (S)	

TH	Paediatrics (Integ	Orthopaedics (Integ	Ophthalmo	
UR	teaching/Seminar/	teaching/Seminar/tut	logy	
	tutorials)PE27.1	orials) OR 9.1	(Lect)OP6.	
	List the common	Describe and discuss	7	
	causes of	the	Enumerate	
	morbidity and		and discuss	
	mortality in the	aetiopathogenesis, clinical features,	the	
	under five children			
	under five children	assessment and	aetiology, the clinical	
		principles of		
		management of	distinguishi	
		Cerebral palsy	ng	
		patient	features of	
			various	
			glaucomas	
			associated	
			with	
			shallow	
			and deep	
			anterior	
			chamber.	
			Choose	
			appropriat	
			е	
			investigati	
			ons and	
			treatment	
			for	
			patients	
			with above	
			conditions.	
			part-	
			1(POAG)	
FRI	Psychiatry (Lect):	Ophthalmology	Forensic	
	PS13.1,PS13.2,PS1	(Integ	Medicine	
	3.3,PS13.4,PS13.6,	teaching/Seminar/tut	&	
	PS13.7	orials)OP7.1 Describe	Toxicology(
	. 323.7	the surgical anatomy	Integ	
		the surgiculariatomy	HILLE	

TUTUTE OF THE TOTAL OF THE TOTA

Karpaga Vinayaga Institute of Medical Sciences & Research Centre GST Road, Chinnakolambakkam, Palayanoor (P.O)Madhuranthagam (Tk.), Chengalpet - 603 308.

		and the metabolism of the lens	teaching/S eminar/tut orials) -	
			FM4.25 to FM4.30 Medical Ethics - 5	
			integrated with General Surgery	
			SU8.1 & 8.3	
SA T	AETCOM GENERAL SURGERY Module 3.5: Case studies in bioethics - Fiduciary duty Background Identify, discuss and defend medico-legal, socio-cultural, professional and ethical issues as it pertains to the physician - patient relationship (including fiduciary duty) 1HR	Paediatrics (Lect)PE27.3 Describe the etio-pathogenesis of respiratory distress in children	IA ENT	
M ON W EE K 16	General Surgery (Integ teaching/Seminar/ tutorialSU28.10De scribe the clinical	Psychiatry (Lect): Eating disorders	y Medicine (Lect) CM 5.8 Describe	
	features, Investigations and		food hygiene	

AND TITUTE OF THE PROPERTY OF

Karpaga Vinayaga Institute of Medical Sciences & Research Centre GST Road, Chinnakolambakkam, Palayanoor (P.O)Madhuranthagam (Tk.),
Chengalpet - 603 308.

TU	principles of management of tumors of the liver.	General Medicine	CM 5.9 Describe and discuss the importanc e and methods of food fortificatio n and effects of additives and adulteratio n (L) Forensic	
E	General Surgery (Integ teaching/Seminar/ tutorials)SU28.1 Describe the clinical features, Investigations and principles of management of liver abscess,	(Integ teaching/Seminar/tut orials) IM18.14Describe the initial management of a hemorrhagic stroke IM18.15Enumerate the indications for surgery in a hemorrhagic stroke IM18.16Enumerate the indications describe and observe the multidisciplinary rehabilitation of patients with a CVA	Toxicology(Integ teaching/S eminar/tut orials) - FM14.6; FM14.12; FM14.17; FM14.19 - Spotters	



W	Respiratory	ENT (Integ	Communit	
ED	Medicine (Lect)CT	teaching/Seminar/tut	y Medicine	
	1.5 , CT 1.6 History	orials) SU20.1	(Integ	
	taking and general	Describe	teaching/S	
	examination	etiopathogenesis of	eminar/tut	
		oral cancer,	orials) CM	
		symptoms and signs	5.4 Plan	
		of	and	
		pharyngeal cancer.	recommen	
		Enumerate the	d a	
		appropriate	suitable	
		investigations and	diet for the	
		discuss the principles	individuals	
		of treatment	and	
			families	
			based on	
			local	
			availability	
			of foods	
			and	
			economic	
			status, etc	
			in a	
			simulated	
			environme	
			nt (T)	

ANNI TITUTE OCCAL SOCIAL SOCIA

Karpaga Vinayaga Institute of Medical Sciences & Research Centre GST Road, Chinnakolambakkam, Palayanoor (P.O)Madhuranthagam (Tk.), Chengalpet – 603 308.

TH	Paediatrics (Integ		General Medicine	Ophthalmo	
UR	teaching/Seminar/			•	
	tutorials)PE28.1		(Integ	logy (Integ	
	Discuss the etio-		teaching/Seminar/tut	teaching/S	
			orials)IM19.7 Choose	eminar/tut	
	pathogenesis,		and interpret	orials)OP7.	
	clinical features		diagnostic and	2 Describe	
	and management		imaging tests in the	and discuss	
	of Naso pharyngitis		diagnosis of	the aetio-	
			movement disorders	pathogene	
			IM19.8 Discuss and	sis, stages	
			describe the	of	
			pharmacology, dose,	maturation	
			side effects and	and	
			interactions used in	complicati	
			the drug therapy of	ons of	
			Parkinson's syndrome	cataract	
			IM19.9 Enumerate		
			the indications for		
			use of surgery and		
			botulinum toxin in		
			the treatment of		
			movement disorders		
FRI	General Surgery(Ophthalmology	Forensic	
	SDLSU28.11		(Integ	Medicine	
	Describe the		teaching/Seminar/tut	&	
	applied anatomy		orials)OP7.4	Toxicology(
	of spleen		Enumerate the types	Integ	
			of cataract surgery	teaching/S	
			and describe the	eminar/tut	
			steps,	orials) -	
			intra-operative and	, FM14.11	
			post-operative	Weapon	
			complications of	Examinatio	
			extracapsular	n	
			cataract extraction		
			surgery.		
			30.80.1.		



SA T	AETCOM - FEEDBACK - GENERAL SURGERY	Paediatrics (Lect)PE7.2 Explain the physiology of lactation	IA CM	
M ON W EE K 17	General Surgery (Integ teaching/Seminar/ tutorials)SU28.11D escribe the clinical features, investigations and principles of management of splenic injuries	Psychiatry (Lect): PS15.1,PS15.2 ,PS15.3,PS15.4- MENTAL RETARDATION	Communit y Medicine (Lect)CM 1.3 Describe the characteris tics of agent, host and environme ntal factors in health and disease and the multi factorial etiology of disease (L)	



TU	General Surgery (Integ teaching/Seminar/ tutorials)SU28.11 Describe the post- splenectomy sepsis - prophylaxis	General Medicine (Integ teaching/Seminar/tut orials) IM20.1Enumerate the local poisonous snakes and describe the distinguishing marks of each IM20.3Describe the initial approach to the stabilisation of the patient who presents with snake bite IM20.6Choose and interpret the appropriate diagnostic testing in patients with snake bites IM20.7Enumerate the indications and	Forensic Medicine & Toxicology(Lect) - FM3.13 to FM3.15 Sexual offence -1	
		IM20.7Enumerate the indications and describe the pharmacology, dose, adverse reactions, hypersensitivity reactions of anti		
W ED	Respiratory Medicine (Lect)CT 2.1, CT 2.2, CT2.7, CT2.18 Asthma defenation, epidemiology, etiopathogenisis,	snake venom ENT (Integ teaching/Seminar/tut orials) EN1 2 Describe the pathophysiology of common diseases in ENT	Communit y Medicine (Integ teaching/S eminar/tut orials) CM 7.4 Define,	

Karp GST Roa

Karpaga Vinayaga Institute of Medical Sciences & Research Centre GST Road, Chinnakolambakkam, Palayanoor (P.O)Madhuranthagam (Tk.), Chengalpet - 603 308.

	precipitating factors, treatment.		calculate and interpret morbidity and mortality indicators based on given set of data (T)	
TH UR	Paediatrics (Integ teaching/Seminar/tutorials)PE30.1 Discuss the etiopathogenesis, clinical features, complications, management and prevention of meningitis in children	General Medicine (Integ teaching/Seminar/tut orials) IM20.8 Describe the diagnosis, initial approach stabilisation and therapy of scorpion envenomation IM20.9 Describe the diagnosis initial approach stabilisation and therapy of bee sting allergy	Ophthalmo logy (Lect)OP8. 1 Discuss the aetiology, pathology, clinical features and manageme nt of vascular occlusions of the retina	
FRI	General Surgery(SDLSU28.12Descri be the applied anatomy of biliary system	Ophthalmology (Integ teaching/Seminar/tut orials)OP8.2 Enumerate the indications for laser therapy in the treatment of retinal diseases (including retinal detachment, retinal	Forensic Medicine & Toxicology(Integ teaching/S eminar/tut orials) - FM14.7; FM14.8 OSPE -	

STATISTITUTE OF STATES OF

Karpaga Vinayaga Institute of Medical Sciences & Research Centre GST Road, Chinnakolambakkam, Palayanoor (P.O)Madhuranthagam (Tk.), Chengalpet – 603 308.

		degenerations, diabetic retinopathy & hypertensive retinopathy)	Blood	
SA T	AETCOM - FEEDBACK FMT	Paediatrics (Lect)PE29.1 Discuss the etio- pathogenesis, clinical features, classification and approach to a child with anaemia	IA FMT	
M ON W EE K 18	General Surgery (Integ teaching/Seminar/ tutorials)SU28.12 Describe the clinical features, investigations and principles of management of diseases of biliary system	Psychiatry (Lect):PS16.1,PS16.2, PS16.3,PS16.5- Geriatric mental health	Communit y Medicine (Lect)CM 1.4 Describe and discuss the natural history of disease CM 1.5 Describe the application of interventio ns at various levels of prevention (L)	



TUE	General Surgery (Integ teaching/Seminar/ tutorialsSU28.13 Describe the applied anatomy of small and large intestine	General Medicine (Integ teaching/Seminar/tut orials)IM21.1 Describe the initial approach to the stabilisation of the patient who presents with poisoning IM21.2Enumerate the common plant poisons seen in your area and describe their toxicology, clinical features, prognosis and specific approach to detoxification	Forensic Medicine & Toxicology(Lect) - FM3.16 to FM3.17 Sexual offence -2	
WED	Respiratory Medicine (Lect) CT2.3, CT 2.3, CT2.6, CT2.16, CT2.17, CT2. 21 COPD defeination, epidemiology ,etiopathogenisis, acute exacerbation, a1 antitrypsisn defecincey, treatment, smoking cesation, vaccination.	ENT (Integ teaching/Seminar/tut orials) EN2.15 Describe the national programs for prevention of deafness, cancer, noise & environmental pollution	Communit y Medicine (Integ teaching/S eminar/tut orials)CM 7.4 Define, calculate and interpret morbidity and mortality indicators based on given set of data (T)	

ANNUA OF THE OF

Karpaga Vinayaga Institute of Medical Sciences & Research Centre GST Road, Chinnakolambakkam, Palayanoor (P.O)Madhuranthagam (Tk.),
Chengalpet - 603 308.

TH UR	Paediatrics (Integ teaching/Seminar/tutorials)PE30.4 Discuss the etiopathogenesis, classification, clinical features, and management of Microcephaly in children	General Medicine (Integ teaching/Seminar/tut orials) IM21.3 Enumerate the common corrosives used in your area and describe their toxicology, clinical features, prognosis and approach to therapy	Ophthalmo logy (Integ teaching/S eminar/tut orials)Glau coma- Seminar	
FRI	General Surgery(SDL)SU28.14 Describe the clinical features, investigations and principles of management of disorders of small intestine	Ophthalmology (Integ teaching/Seminar/tut orials)OP9.5 Describe the evaluation and enumerate the steps involved in the stabilisation, initial management and indication for referral in a patient with ocular injury	Forensic Medicine & Toxicology(Integ teaching/S eminar/tut orials) - FM14.13 Foetus examinatio n	
SA T	AETCOM	Paediatrics (Lect)PE30.5 Enumerate the Neural tube defects. Discuss the causes, clinical features, types, and management of Neural Tube defect	IA CM	

NAMIN AND THE OF THE OWNER OWNER OF THE OWNER O

Karpaga Vinayaga Institute of Medical Sciences & Research Centre GST Road, Chinnakolambakkam, Palayanoor (P.O)Madhuranthagam (Tk.), Chengalpet – 603 308.

M ON W EE K 19	General Surgery (Integ teaching/Seminar/ tutorials))SU28.14 Describe the clinical features, investigations and principles of management of disorders of small intestine obstruction	Psychiatry (Lect)PS17.1,PS17.2,P S17.3- EMERGENCY PSYCHIATRY	Communit y Medicine (Lect)CM7. 5 Enumerate , define, describe and discuss epidemiolo gical study designs (L)	
TU E	General Surgery (Integ teaching/Seminar/ tutorials)SU28.14 Describe the clinical features, investigations and principles of management of disorders of large intestine	General Medicine (Integ teaching/Seminar/tut orials) IM21.4 Enumerate the commonly observed drug overdose in your area and describe their toxicology, clinical features, prognosis and approach to therapy	Forensic Medicine & Toxicology(Lect) - FM3.27 to FM3.28 Abortion integrated with OBG OG1.3	
WED	Respiratory Medicine (Lect)CT 2.11,CT2.12 PFT, PEFR	ENT (Integ teaching/Seminar/tut orials) EN4.53 Describe the clinical features, investigations and principles of management of HIV manifestations of the ENT	Communit y Medicine (Integ teaching/S eminar/tut orials)CM7 .5 Enumerate , define, describe and discuss epidemiolo	

TUTUTE OC A SOURCE OF THE SOUR

Karpaga Vinayaga Institute of Medical Sciences & Research Centre GST Road, Chinnakolambakkam, Palayanoor (P.O)Madhuranthagam (Tk.), Chengalpet – 603 308.

			gical study	
			designs (T)	
TH	Paediatrics (Integ	General Medicine	Ophthalmo	
UR	teaching/Seminar/	(SDL)IM22.1	logy	
	tutorials)PE30.8	Enumerate the	(Lect)OP8.	
	Define epilepsy.	causes of	5 Describe	
	Discuss the	hypercalcemia and	and discuss	
	pathogenesis,	distinguish the	the	
	clinical types,	features of PTH vs	correlative	
	presentation and	non PTH mediated	anatomy,	
	management of	hypercalcemia	aetiology,	
	Epilepsy in children	IM22.2 Describe the	clinical	
		aetiology, clinical	manifestati	
		manifestations,	ons,	
		diagnosis and clinical	diagnostic	
		approach to primary	tests,	
		hyperparathyroidism	imaging	
		IM22.3 Describe the	and	
		approach to the	manageme	
		management of	nt of	
		hypercalcemia	diseases of	
			the optic	
			nerve and	
			visual	
			pathway	
FRI	General Surgery(Ophthalmology	Forensic	
	SDL)SU28.14	(Integ	Medicine	
	Describe the	teaching/Seminar/tut	&	
	clinical features,	orials)OP8.4	Toxicology(
	investigations and	Enumerate and	Integ	
	principles of	discuss treatment	teaching/S	
	management of	modalities in	eminar/tut	
	disorders of large	management of	orials) -	
	intestine	diseases of the retina	FM3.27	

	obstrction		PCPNDT integrated with Radiology RD1.13 and OBG OG20.3	
SA T	AETCOM	Paediatrics (Lect)PE32.1 Discuss the genetic basis, risk factors, complications, prenatal diagnosis, management and genetic counselling in Down's Syndrome	IA OPHTH	
M ON W EE K 20	General Surgery (Integ teaching/Seminar/ tutorialsSU28.14 Describe the clinical features, investigations and principles of management of disorders of neonatal obstruction	Psychiatry (Lect): PS18.1- PHARMACOTHERAPY	Communit y Medicine (Lect)CM 7.6 Enumerate and evaluate the need of screening tests (L)	
TUE	General Surgery (Integ teaching/Seminar/ tutorials)SU28.14 Describe the clinical features, investigations and principles of management of	General Medicine (Integ teaching/Seminar/tut orials)IM22.5 Enumerate the causes and describe the clinical features and the correct approach to the	Forensic Medicine & Toxicology(Lect) - FM5.1 to FM5.3 Forensic Psychiatry	

ANNIN A CONTROL OF THE CONTROL OF TH

Karpaga Vinayaga Institute of Medical Sciences & Research Centre GST Road, Chinnakolambakkam, Palayanoor (P.O)Madhuranthagam (Tk.), Chengalpet – 603 308.

	disorders of Short gut syndrome	diagnosis and management of the patient with hyponatremia	-1	
W ED	Respiratory Medicine (Lect)CT 2.14, CT 2.20 ABG, pulse oximeter, chest xray .	ENT (Integ teaching/Seminar/tut orials) EN4.48 Elicit document and present a correct history, demonstrate and describe the clinical features, choose the correct investigations and describe the principles of management of Airway Emergencies	Communit y Medicine (Integ teaching/S eminar/tut orials)CM 7.6Enumer ate and evaluate the need of screening tests (T)	
TH	Paediatrics (Integ teaching/Seminar/tutorials)PE33.1 Describe the etiopathogenesis clinical features, management of Hypothyroidism in children	General Medicine (SDL)IM22.6 Enumerate the causes and describe the clinical and laboratory features and the correct approach to the diagnosis and management of the patient with hypernatremia	Ophthalmo logy (Integ teaching/S eminar/tut orials)OP8. 3 Demonstra te the correct technique of a fundus examinatio n and describe and distinguish	

		Г		I	
				the funduscopi c features in a normal condition and in conditions causing an abnormal	
FRI	General Surgery(Ophthalmology	retinal exam Forensic	
	SDL)		(Integ teaching/Seminar/tut orials)Cataract - seminar	Medicine & Toxicology(Integ teaching/S eminar/tut orials) - FM14.5 - virtual autopsy	
SA T	AETCOM		Paediatrics (Lect)PE33.4 Discuss the etio- pathogenesis, clinical types, presentations, complication and management of Diabetes mellitus in children	IA ENT	
M ON W EE K 21	(Integ teachingSSU28.15 Describe the clinical features, investigations and principles of		Psychiatry (Lect): PS13.1,PS13.2,PS13.3 ,PS13.4,PS13.6, PS13.7- PSYCHOSEXUAL DISORDERS	Communit y Medicine (Lect)CM7. 8 Describe the principles	

TUTUTE OC A SOURCE OF THE SOUR

Karpaga Vinayaga Institute of Medical Sciences & Research Centre GST Road, Chinnakolambakkam, Palayanoor (P.O)Madhuranthagam (Tk.), Chengalpet - 603 308.

	management of diseases of Appendix		of association , causation and biases in epidemiolo gical studies (L)	
TU	General Surgery (Integ teaching/Seminar/ tutorialsSU28.15 Describe the clinical features, investigations and principles of management of diseases of appendicitis and its complications.	General Medicine (Integ teaching/Seminar/tut orials)IM22.8 Enumerate the causes and describe the clinical and laboratory features and the correct approach to the diagnosis and management of the patient with hyperkalemia	Forensic Medicine & Toxicology(Lect) - FM5.4 to FM5.6 Forensic Psychiatry -2 integrated with Psychiatry PS19.3	
WED	Respiratory Medicine (Lect)	ENT (Integ teaching/Seminar/tut orials) EN4.31 Describe the clinical features, investigations and principles of management of trauma to the face & neck	Communit y Medicine (Integ teaching/S eminar/tut orials)CM7 .7 Describe and demonstra te the steps in the Investigati on of an epidemic	

ANNUA OF THE OFFICE OF THE OFF

Karpaga Vinayaga Institute of Medical Sciences & Research Centre GST Road, Chinnakolambakkam, Palayanoor (P.O)Madhuranthagam (Tk.), Chengalpet – 603 308.

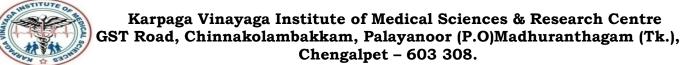
			of communic able disease and describe the principles of control measures (T)	
TH UR	Paediatrics (Integ teaching/Seminar/tutorials)PE34.1 Discuss the epidemiology, clinical features, clinical types, complications of Tuberculosis in Children and Adolescents	General Medicine (SDL)IM22.7 Enumerate the causes and describe the clinical and laboratory features and the correct approach to the diagnosis and management of the patient with hypokalemia	Ophthalmo logy (Integ teaching/S eminar/tut orials)Retin a seminar	
FRI	General Surgery(SDLSU28.16 Describe applied anatomy including congenital anomalies of the rectum	Ophthalmology (Integ teaching/Seminar/tut orials) Tonometry,Ophthalm oscopy-Seminar	Forensic Medicine & Toxicology(Integ teaching/S eminar/tut orials) - FM4.8 Workmen Compensat ion Act	



SA	AETCOM	Paediatrics	IA CM	
T		(Lect)PE34.14		
		Enumerate the		
		common causes of		
		fever and discuss the		
		etiopathogenesis,		
		clinical features,		
		complications and		
		management of fever		
		in children		



		T		
	2019 BATCH CBME CLIN	ICAL POSTINGS PROFE	ESSIONAL YEAR 3 - 4 WE	EKS
DATE	GENERAL MEDICINE	GENERAL SURGERY	OBGY	PAEDIATRICS
	Α	В	С	D
	В	С	D	Α
	С	D	А	В
	D	Α	В	С
	2019 BATCH	CBME CLINICAL POPST	TINGS - 4 WEEKS	
	COMMUNITY			
DATE	MEDICINE	ORTHO	ENT	ОРНТН
	Α	В	С	D
	В	С	D	Α
	С	D	Α	В
	D	Α	В	С
	2019 BATCH	CBME CLINICAL POPST	TINGS - 2 WEEKS	
COMMUNITY				
MEDICINE	PSYCHIATRY	DVL	DENTAL/ANESTHESIA	CASUALTY
Α	В	С	D	E
В	С	D	Е	Α
С	D	Е	Α	В
D	E	Α	В	С
Е	Α	В	С	D



	4 WEEKS POSTINGS 2019 BATCH 9.30am to 12.30 pm					
	GENERAL	WEEKS POSTINGS 2019 BATCH 9.	·			
DAY	MEDICINE	GENERAL SURGERY	OBGY	PAEDIATRICS		
WEE K 1 MON	IM1.10 Elicit document and present an appropriate history that will establish the diagnosis, cause and severity of heart failure including: presenting complaints, precipitating and exacerbating factors, risk factors exercise tolerance, changes in sleep patterns, features suggestive of infective endocarditis	SU25.1 Describe applied anatomy and appropriate investigations for breast disease	OG35.1 Obtain a logical sequence of history and perform a humane and through clinical examination ,excluding internal examinations(per rectal and per vaginal)	Make a self introduction, observe parental concerns, obtain detailed history including devlopment, immunisation and Perform Developmental assessment and interpret		
TUE	IM1.11 Perform and demonstrate a systematic examination based on the history that will help establish the diagnosis and estimate its severity including: measurement of pulse, blood pressure and respiratory rate, jugular venous forms and pulses, peripheral pulses,	SU25.3 Describe the etiopathogenesis, clinical features, Investigations andprinciples of treatment of benign breast lump	OG35.2 Arrive at a logical provisional diagnosis after examination	Elicit a detailed nutritional history. Perform assessment of a child with failing to thrive including examination, focussed on anthropometry and nutritional indices.		

	conjunctiva and fundus, lung, cardiac examination including palpation and auscultation with identification of heart sounds and murmurs, abdominal distension and splenic palpation IM1.16 Generate a differential diagnosis based on the clinical			
WED	presentation and prioritise it based on the most likely diagnosis IM1.12 Demonstrate peripheral pulse, volume, character, quality and variation in various causes of heart failure	SU25.3 Describe the etiopathogenesis, clinical features, Investigations and principles and treatment s of breast malignant tumours	OG35.3 Recognise situations, which call for urgent or early treatment at secondary and tertiary centres and make a prompt referral of such patients after giving first aid or emergency treatment.	Counselling a parent with failing to thrive child, give nutritional advice, give community acceptable family pot advice including micronutrient cover with RDA for appropriate age .
THU R	IM1.13 Measure the blood pressure accurately, recognise and discuss alterations in blood pressure in valvular heart disease and other causes of heart failure and	SU25.4 Counsel the patient and obtain informed consent for treatment of malignant conditions of the breast	oG35.4 demonstrate interpersonal and communication skills befitting a physician in order to discuss illness and its outcome with the patient and family	Assessment of a child with short stature: Elicit history, perform examination, document and present using anthropometric indices, including mid parental height,

	cardiac tamponade			target height .
	·			
	IM1.14 Demonstrate and measure jugular venous distension	U25.5 Demonstrate the correct technique to palpate the	OG35.5 Determine gestational	Eiicit a detailed history of a child with cerebral palsy focussing on antenatal and postnatal periods, followed by detailed examination, complications and Counsel a parent of
		breast for breast	age,EDD and obstetric	a child with developmental
FRI		swelling in a mannequin or equivalent	formula.	delay
SAT	IM1.15 Identify and describe the timing, pitch quality conduction and significance of precordial murmurs and their variationsIM	SU25.3 Describe the Investigations and Triple assessment BIRADS,FNAC,CNB,MRI	OG35.6 Demonstrate ethical behaviour in all aspects of medical practice	Perform routine Adolescent Health check up including eliciting history, performing examination including SMR (Sexual Maturity Rating), growth assessments (using Growth charts) and systemic exam including thyroid and Breast exam and the HEADSS screening
	IM1.28 Enumerate the causes of adult presentations of congenital heart		·	Observe the correct technique of breast feeding and distinguish
WEE K 2	disease and describe the distinguishing features between	SU27.1 , investigations arterial occlusive arterial disease ABI,Doppler,Duplex	OG35.7 Obtain informed consent for any examination or	right from wrong techniques. Counsel the mother regarding feeding techniques and
MON	cyanotic and	scan,arterigrapy	procedure	techniques and

	acyanotic heart disease			advocate exclusive breast feeding.
	IM2.6 Elicit document and present an appropriate history that includes onset evolution, presentation risk factors, family history, comorbid conditions, complications, medication, history of atherosclerosis, IHD and coronary syndromes			Perform breast examination and identify common problems during lactation such as retracted nipples, cracked nipples, breast engorgement, breast abscess, respect patient privacy.
	IM2.7 Perform, demonstrate and document a physical examination			
	including a vascular and cardiac	SU27.2 Demonstrate the correct examination of the		
TUE	examination that is appropriate for the clinical presentation	vascular system and enumerate and describe the investigation of vascular disease	OG35.8 Write a complete case record with all necessary details	
	IM2.8 Generate document and present a differential diagnosis based on the clinical presentation and prioritise based			Elicit history on the Complementary Feeding habits. Perform a detailed examination and perform examination to
WED	on "cannot miss", most likely diagnosis and severity IM2.9 Distinguish	SU27.4Able to identify Gangrene	OG35.9 Write a proper discharge summary with all relevant information.	assess intusussception, colic and common feeding issues of weaning period.

GST

Karpaga Vinayaga Institute of Medical Sciences & Research Centre GST Road, Chinnakolambakkam, Palayanoor (P.O)Madhuranthagam (Tk.), Chengalpet – 603 308.

		T	T	ı
	and differentiate			
	between stable			
	and unstable			
	angina and AMI			
	based on the			
	clinical			
	presentation			
	IM2.11 Order and			Elicit document and
	interpret a Chest			present an
	X-ray and			appropriate
	markers of acute			nutritional history
	myocardial		OG 35.10 Write	and perform a
	infarction		a proper referral	dietary recall
	IM2.12 Choose		code to	•
	and interpret a		secondary or	.Calculate the age
	lipid profile and	SU27.6 Describe	tertiary centres	related calorie
	identify the	pathophysiology, ,	or to other	requirement in
	desirable lipid	Investigations and interpret	physicians with	Health and
THU	profile in the	doppler for DVT and Varicose	all necessary	Disease and identify
R	clinical context	veins	details.	gap
	IM3.4 Elicit			Assess and classify
	document and			the nutrition status
	present an			of infants, children
	appropriate			and
	history including			adolescents and
	the evolution,			
	risk factors			recognize
	including			deviations. Plan an
	immune status			appropriate diet in
	and occupational			normal ,
	risk			undernourished and
	IM3.5 Perform,			obese children
	document and			
	demonstrate a			
	physical			
	examination			
	including general		OG35.11	
	examination and		Demonstrate the	
	appropriate		correct use of	
	examination of		appropriate	
	the lungs that	SU27.7 Describe clinical	universal	
	establishes the	features, investigations	precautions for	
	diagnosis,	USG,CT,Lymhangigram etc	self protection	
	complications	Lymph edema, lymphangitis	against HIV and	
	and severity of	and	hepatitis and	
FRI	disease	Lymphomas	counsel patients	

	IM3.6 Generate document and present a differential diagnosis based on the clinical			Assessment of a patient with SAM and MAM, diagnosis, classification and
	features, and prioritise the diagnosis based			planning management including hospital
	on the presentation IM3.7 Order and interpret diagnostic tests based on the clinical presentation including: CBC, Chest X ray PA view, Mantoux, sputum gram			and community based intervention, rehabilitation and prevention Identify children with under nutrition as per IMNCI criteria and plan referral. Counsel parents of children
	stain, sputum culture and sensitivity,			with SAM and MAM
SAT	pleural fluid examination and culture, HIV testing and ABG	examination of the lymphatic system	OG35.12 Obtain a PAP smear in a stimulated environment	
	IM3.9 Demonstrate in a mannequin and interpret results of a pleural fluid aspiration		OG35.15 Observe an IUCD	Assessment of a child with obesity with regard to eliciting history including physical activity, charting and dietary recall.Examination including calculation of BMI, measurement of
WEE K 3		U28.1 Demonstrate clinical	insertion and enumerate the indications, contraindication s, side effects of	waist hip ratio, identifying external markers like acanthosis, striae,
MON		signs Hernia	IUCD	pseudogynecomasti

				a. Calculate BMI,
				document in BMI
				chart and interpret
	IM3.8			dentify the clinical
	Demonstrate in a		OG35.16	features of dietary
	mannequin and		Diagnose and	deficiency / excess
	interpret results		provide	of Vitamin
	of an arterial		emergency	A.Diagnose patients
	blood gas		management of	with Vitamin A
	examination		antepartum and	deficiency, classify
	IM3.10 Demonstrate the		postpartum	and plan
	correct technique	SU28.2 Demonstrate the	hemorrhage in a	management
	in a mannequin	correct technique to examine	simulated/ guided	
	and interpret	the patient with	environment	
	results of a blood	hernia and identify different		
TUE	culture	types of hernias		
	1.17 Order and			tify the clinical
	interpret			features of dietary
	diagnostic testing			deficiency of
	based on the			Vitamin D , B
	clinical diagnosis including 12 lead			COMPLEX, Vit C, iron
	ECG, Chest			, zinc , calcium and
	radiograph,			common
	blood cultures			micronutrient
			OG36.2 Organise	deficiencies.Assess
			antenatal,	patients with
			postnatal, well	Vitamin C,B complex
		SU28.4 DescribeAble to	baby and family	,Vitamin D
		interpret, investigations	welfare clinics	deficiency, diagnose,
		USG,CECT		classify and
WED		Intra-abdominal abscess		plan management
	IM1.18 Perform		History taking	Interpret hemogram
	and interpret a 12 lead ECG		History taking and examination	and Iron
	IM2.10 Order,		of a patient with	Panel.Propose a
	perform and		pre eclampsia	management plan
	interpret an ECG	SU28.4 Describeclinical	and discussion	for Fe deficiency anaemia
THU		features, examinations of	regarding the	anaenna
R		retroperitoneal tumors	management	
	IM1.19			Elicit history and
	Enumerate the	SU28.4 Interpret	History taking	perform
	indications for and describe the	investigations and	and examination	examination on a
	findings of heart	able to read CECT.MRI OF	of a patient with	child with acute
FRI	mangs of fical t	retroperitoneal tumors	GDM and	diarrheal disease

	failure with the following conditions including: 2D echocardiograph y, brain natriuretic peptide, exercise testing, nuclear medicine testing and coronary angiogram		discussion regarding the management	and dehydration. Calculate the fluid and electrolyte requirement in a normal child. Identify signs of dehydration. Demonstrate the steps of inserting an IV cannula in a model.Demonstrate the steps of inserting an interosseous line in a mannequin
SAT	IM3.11 Describe and enumerate the indications for further testing including HRCT, Viral cultures, PCR and specialised testing	SU28.9 Demonstrate the correct technique of examination of a patient with disorders of the stomach	History taking and examination of a patient with abnormal uterine bleeding and discussion regarding the management	Assess children <2 months using IMNCI Guidelines Assess children >2 to 5 years using IMNCI guidelines and Stratify Risk .Perform examination in a child with pneumonia
WEI K 4 MO	pneumonia	SU28.10 Able to diagnose, order investigations Investigations and principles of management of liver abscess, including Pigtail drainage	History taking and examination of an antenatal patient with anaemia and discussion regarding the management	Assessment of a normal neonate.Examine the neonate , identify normal newborn physiological findings, jaundice, neonata reflexes.Counsel / educate mers on the care of neonates. Explain the follow up care for neonates including Breast Feeding,

				-
				Temperature
				maintenance,
				immunization,
				importance of
				growth
				monitoring and red
				flags
	IM5.9 Elicit			Elicit, document and
	document and			present a history
	present a medical			pertaining to
	history that helps			diseases of the
	delineate the			
	aetiology of the			Genitourinary
	current			tract.Identify
	presentation and			external markers for
	includes clinical			Kidney disease, like
	presentation, risk			Failing to thrive,
	factors, drug use,			hypertension, pallor,
	sexual history,		Llistam, talsing	Icthyosis, anasarca.
	vaccination		History taking and examination	Assess relevant
	history and		of a patient with	clinical findings
	family history		breech	Perform and
		SU28.10Able to demonstrate	presentation and	interpret the
		the clinical features,	discussion	common analytes in
		Investigations ,CECT ,of	regarding the	a Urine examination,
TUE		hydatid disease.	management	interrpe XRAY KUB
	IM5.10 Perform a			Elicit appropriate
	systematic			history for a cardiac
	examination that			disease, analyse the
	establishes the			symptoms e.g.
	diagnosis and			breathlessness, chest
	severity that			pain, tachycardia,
	includes			feeding
	nutritional status,			difficulty, failing to
	mental status,			thrive, reduced
	jaundice,			urinary output,
	abdominal			swelling, syncope,
	distension			cyanotic spells, Suck
	ascites, features		History taking	rest cycle, frontal
	of portosystemic		and examination	swelling in infants.
	hypertension and		of a patient with	Document and
	hepatic		multiple	present.Record pulse,
	encephalopathy	SU28.10 Describe the clinical	pregnancy and	blood pressure,
	IM5.11 Generate	features,liver segments	discussion	temperature and
	a differential	Investigations OF Liver	regarding the	respiratory rate and
WED	diagnosis and	injuries including FAST,	management	interpret as per the

prioritise based age	
on clinical	
features that	
suggest a specific	
aetiology for the	
presenting	
symptom	
and interpret independer	•
appropriate examinatio	
diagnostic tests cardiovascu	ılar system
including: CBC,	
bilirubin, function look for pre	cordial
tests, Hepatitis bulge, pulsa	ations in
serology and the precord	lium, JVP
ascitic fluid and its	
examination in History taking significance	in children
patient with liver and examination and infants	
diseases. of a patient with of percussion	
	kamination,
	-
anatomy of liver. Different discussion other syste	
THU modes of Treatment of regarding the examinatio	
R tumors of the liver management and docum	
IM6.7 Elicit Develop a t	
document and plan and do	cument
present a medical appropriate	ely in a
history that helps child with u	ipper
delineate the respiratory	
aetiology of the symptoms.	Stratify risk
	with stridor
presentation and using IMNC	
includes risk guidelines.	
factors for HIV,	•
mode of upper respi	
infection, other problems.li	-
intection, other	•
sexually CXR in fore	•
sexually CXR in fore aspiration,	upper
sexually transmitted aspiration, diseases, risks for CXR in fore	upper and lower
sexually transmitted aspiration, repiratory opportunistic CXR in fore aspiration, repiratory	upper and lower tract
sexually transmitted diseases, risks for opportunistic infections and CXR in fore aspiration, repiratory respiratory infection, u	upper and lower tract nderstand
sexually transmitted diseases, risks for opportunistic infections and nutritional status CXR in fore aspiration, repiratory respiratory infection, u and examination the signification	upper and lower tract nderstand ance of
sexually transmitted diseases, risks for opportunistic infections and CXR in fore aspiration, repiratory respiratory infection, u	upper and lower tract nderstand ance of
sexually transmitted diseases, risks for opportunistic infections and nutritional status CXR in fore aspiration, repiratory respiratory infection, u and examination the signification	upper and lower tract nderstand ance of
sexually transmitted diseases, risks for opportunistic infections and nutritional status IM6.8 Generate a CXR in fore aspiration, repiratory respiratory infection, u and examination of a patient with CXR in fore aspiration, repiratory respiratory infection, u the signification of a patient with	upper and lower tract nderstand ance of dow in
sexually transmitted diseases, risks for opportunistic infections and nutritional status IM6.8 Generate a differential CXR in fore aspiration, repiratory respiratory infection, u and examination of a patient with leucorrhoea and pediatric	upper and lower tract nderstand ance of dow in

SAT	features that suggest a specific aetiology for the presenting symptom IM6.19 Counsel patients on prevention of HIV transmission IM6.20 Communicate diagnosis, treatment plan and subsequent follow up plan to patients IM6.21 Communicate with patients on the importance of medication adherence	SU28.11 Indications Benefits . Describe the post- splenectomy sepsis - prophylaxis	History taking and examination of a patient with mass abdomen and discussion regarding the differntial diagnosis and management	Identify external markers for hematological disorders e.g Jaundice, Pallor, Petechiae purpura, Ecchymosis, Lymphadenopathy, bone tenderness, loss of weight, Mucosal and large joint bleed.Perform examination of the abdomen, demonstrate organomegaly
				Demonstrate the correct method for physical examination of CNS including identification of external markers. Document and present clinical findings

	4 WEEKS POSTINGS 2019 BATCH							
DAY	ORTHOPAEDICS	ENT	OPHTHALMOLOGY	COMMUNITY MEDICINE				
	OR4.1Describe and discuss the clinical		AN41.1 .Describe & demonstrate parts	CM7.4 Define, calculate and interpret morbidity				
	features, Investigation and		and layers of eyeball	indicators based on given set of				
	principles of	EN2.2		data				
	management of Tuberculosis	Demonstrate the correct use of a						
	affecting major	headlamp in the						
WEEK	joints (Hip, Knee) including cold	examination of the						
VVEEK	abcess and caries	ear, nose and						
MON	spine	throat						
	OR6.1Describe and		OP9.1.Demonstrate	CM7.4 Define, calculate				
	discuss the clinical		the correct	and interpret mortality				
	features, investigations and		technique to examine extra ocular	indicators based on given set of				
	principles of		movements	data				
	management of	EN2.3	(Uniocular &	uata				
	degenerative	Demonstrate the	Binocular)					
	condition of spine	correct	Billocalary					
	(Cervical	technique of						
	Spondylosis,	examination of						
	Lumbar	the ear including						
TUE	Spondylosis, PID)	Otoscopy						
	OR7.1Describe and		PY10.20	CM7.4 Define, calculate				
	discuss the		.Demonstrate	and interpret MCH				
	aetiopathogenesis,		testing of visual	indicators				
	clinical features,		acuity, colour and	based on given set of				
	investigation and		field of vision in	data Cm10.1 Describe				
	principles of		volunteer/	the current status of				
	management of	5112.4	simulated	Reproductive, maternal,				
	metabolic bone	EN2.4	environment	newborn and				
	disorders in	Demonstrate the		Child Health CM 9.2				
	particular	correct technique of		Define, calculate and interpret demographic				
	osteoporosis, osteomalacia,	performance		indices including birth				
	rickets, Paget's	and interpret		rate, death rate, fertility				
WED	disease	tuning fork tests		rates				

SAND TO THE STATE OF STATE OF

Karpaga Vinayaga Institute of Medical Sciences & Research Centre GST Road, Chinnakolambakkam, Palayanoor (P.O)Madhuranthagam (Tk.), Chengalpet - 603 308.

	OR8.1Describe and discuss the aetiopathogenesis, clinical features, assessment and principles of management a	EN2.5 Demonstrate the correct technique of examination of the nose & paranasal	OP1.3.Demonstrate the steps in performing the visual acuity assessment for distance vision, near vision, colour vision, the pin hole test and	CM 7.5 Enumerate, define, describe and discuss epidemiological study designs
THUR	patient with Post Polio Residual Paralysis	sinuses including the use of nasal speculum	the menace and blink reflexes	
FRI	OR11.1Describe and discuss the aetiopathogenesis, clinical features, investigations and principles of management of peripheral nerve injuries in diseases like foot drop, wrist drop, claw hand, palsies of Radial, Ulnar, Median, Lateral Popliteal and Sciatic Nerves	EN2.6 Demonstrate the correct technique of examining the throat including the use of a tongue depressor	OP2.2.Demonstrate the symptoms & clinical signs of conditions enumerated in OP2.1	CM 7.6 Enumerate and evaluate the need of screening tests
SAT	OR9.1Describe and discuss the aetiopathogenesis, clinical features, assessment and principles of management of Cerebral palsy patient	EN2.7 Demonstrate the correct technique of examination of neck including elicitation of laryngeal crepitus	OP2.3.Demonstrate under supervision clinical procedures performed in the lid including: bells phenomenon, assessment of entropion/ ectropion, perform the regurgitation test of lacrimal sac. massage technique in cong. dacryocystitis, and trichiatic cilia removal by epilation	CM 6.2 Describe and discuss the principles and demonstrate the methods of collection, classification, analysis, interpretation and presentation of statistical data CM 6.3 Describe, discuss and demonstrate the application of elementary statistical methods including test of significance in various study designs CM 6.4 Enumerate, discuss and demonstrate Common sampling techniques, simple

STATE OF STA

Karpaga Vinayaga Institute of Medical Sciences & Research Centre GST Road, Chinnakolambakkam, Palayanoor (P.O)Madhuranthagam (Tk.), Chengalpet – 603 308.

	statistical methods,
	frequency distribution,
	measures of central
	tendency and dispersion
224242 11 1	
	CM 3.2 Describe
	concepts of safe and
	wholesome water,
	sanitary sources
investigations and EN2.8 in a patient	of water, water
principles of Demonstrate the presenting with a	purification processes,
management of correct "red eye" including	water quality standards,
benign and technique to congestion,	concepts of water
malignant bone perform and discharge, pain	conservation and
tumours and interpret pure	rainwater harvesting -
· · ·	Bleaching powder
, ,	requirement for well
·	disinfection
	CM 3.6 Describe the role
	of vectors in the
	causation of diseases.
	Also
	discuss National Vector
	Borne disease Control
	Program- Entomological
	indices
inflammatory relevant to the abnormality, ciliary	marces
TUE disorder of joints ENT disorders tenderness	
	CM2.1 Describe the
	steps and perform socio-
Of Tellioval of	cultural and
I IOI EIGH DOUV HOIH	demographic
The eve in a	assessment of
simulated	individual, family&
anvironment	community (SES) CM2.2
	Describe the socio-
	cultural factors, family
	(types), its role in health
	and disease &
,	demonstrate in a
OR3.2Participate as and describe the	simulated environment
a member in team use of common	the correct
for aspiration of instruments	assessment of socio-
joints under used in ENT	economic status CM2.3
Joints under used III LIVI	coorionnic status civizio



				demonstrate in a simulated environment the assessment of barriers to good health and health seeking behavior CM2.4 Describe relationship and impact of social psychology, Community behavior on
THUR	OR3.3Participate as a member in team for procedures like drainage of abscess, sequestrectomy/ saucerisation and arthrotomy	EN2.12 Counsel and administer informed consent to patients and their families in a simulated environment	OP3.9.Demonstrate the correct technique of instillation of eye drops in a simulated environment	health & disease CM2.1 Describe the steps and perform socio-cultural and demographic assessment of individual, family& community (SES) CM2.2 Describe the socio-cultural factors, family (types), its role in health and disease & demonstrate in a simulated environment the correct assessment of socio-economic status CM2.3 Describe and demonstrate in a simulated environment the assessment of barriers to good health and health seeking behavior CM2.4 Describe relationship and impact of social psychology, Community behavior on health & disease

STATE OF BEST OF STATE OF STAT

Karpaga Vinayaga Institute of Medical Sciences & Research Centre GST Road, Chinnakolambakkam, Palayanoor (P.O)Madhuranthagam (Tk.), Chengalpet - 603 308.

FRI	OR3.1Describe and discuss the aetiopathogenesis, clinical features, investigations and principles of management of Bone and Joint infections a) Acute Osteomyelitis b) Subacute osteomyelitis c) Acute Suppurative arthritis d) Septic arthritis & HIV infection e) Spirochaetal infection f) Skeletal Tuberculosis OR1.6Participate as a member in the team for closed	EN2.13 Identify, resuscitate and manage ENT emergencies in a simulated environment (including tracheostomy, anterior nasal packing, removal of foreign bodies in ear, nose, throat and upper respiratory tract) EN2.14 Demonstrate the correct technique to instilling topical medications into	OP4.8.Demonstrate technique of removal of foreign body in the cornea in a simulated environment OP4.10.Counsel patients and family about eye donation in a simulated environment	CM2.1 Describe the steps and perform socio-cultural and demographic assessment of individual, family& community (SES) CM2.2 Describe the socio-cultural factors, family (types), its role in health and disease & demonstrate in a simulated environment the correct assessment of socio-economic status CM2.3 Describe and demonstrate in a simulated environment the assessment of barriers to good health and health seeking behavior CM2.4 Describe relationship and impact of social psychology, Community behavior on health & disease CM 17.2 Describe community diagnosis	
SAT	a member in the team for closed reduction of shoulder dislocation / hip dislocation / knee dislocation	instilling topical medications into the ear, nose and throat in a simulated environment	environment		
WEEK 3 MON	OR14.2Demonstrate the ability to counsel patients to obtain consent for various orthopedic procedures like limp amputation, permanent fixations etc	EN4.1 Elicit document and present a correct history, demonstrate and describe the clinical features, choose the correct	OP6.6.Identify and demonstrate the clinical features and distinguish and diagnose common clinical conditions affecting the anterior chamber	CM2.1 Describe the steps and perform socio-cultural and demographic assessment of individual (SES) CM2.2 Describe the socio-cultural factors, family (types), its role in health	

THE TITUTE OF SOLID COLUMN AS A STATE OF SOLID C

Karpaga Vinayaga Institute of Medical Sciences & Research Centre GST Road, Chinnakolambakkam, Palayanoor (P.O)Madhuranthagam (Tk.),
Chengalpet - 603 308.

TUE	OR14.1Demonstrate the ability to counsel patients regarding prognosis in patients with various orthopedic illnesses like a. fractures with disabilities b. fractures that require prolonged bed stay c. bone tumours d. congenital disabilities	investigations and describe the principles of management of Otalgia EN4.2 Elicit document and present a correct history, demonstrate and describe the clinical features, choose the correct investigations and describe the principles of management of diseases of the external Ear	OP6.10.Counsel patients with conditions of the iris and anterior chamber about their diagnosis, therapy and prognosis in an empathetic manner in a simulated environment	and disease & demonstrate in a simulated environment the correct assessment of socioeconomic status CM2.3 Describe and demonstrate in a simulated environment the assessment of barriers to good health and health seeking behavior CM 5.2 escribe and demonstrate the correct method of performing a nutritional assessment of individuals, families and the community by using the appropriate method- Introduction to clinico- social case study format CM2.1 Describe the steps and perform sociocultural and demographic assessment of individual (SES)PE 18.3 Conduct Antenatal examination of women independently and apply at-risk approach in antenatal care- CSCS-ANC	
WED	OR13.1Participate in a team for procedures in patients and demonstrating the ability to perform on mannequins / simulated patients in the following: i.	EN4.3 Elicit document and present a correct history, demonstrate and describe the clinical features, choose the correct	OP7.3.Demonstrate the correct technique of ocular examination in a patient with a cataract	CM2.1 Describe the steps and perform socio-cultural and demographic assessment of individual (SES)PE 18.6 Perform Postnatal assessment of newborn and mother, provide	

Karpaga Vinayaga Institute of Medical Sciences & Research Centre GST Road, Chinnakolambakkam, Palayanoor (P.O)Madhuranthagam (Tk.), Chengalpet – 603 308. Phone – 044/71565100, Web: kims.edu.in, Email: principal@kims.edu.in

	Above elbow plaster ii. Below knee plaster iii. Above knee plaster iv. Thomas splint v. splinting for long bone fractures vi. Strapping for shoulder and clavicle trauma	investigations and describe the principles of management of ASOM		advice on breast feeding, weaning and on family planning-CSCS- PNC	
THUR	OR13.2Participate as a member in team for Resuscitation of Polytrauma victim by doing all of the following: (a) I.V. access central - peripheral (b) Bladder catheterization (c) Endotracheal intubation (d) Splintage	EN4.4 Demonstrate the correct technique to hold visualize and assess the mobility of the tympanic membrane and its mobility and interpret and diagrammatically represent the findings	OP7.3.Demonstrate the correct technique of ocular examination in a patient with a cataract	CM2.1 Describe the steps and perform socio-cultural and demographic assessment of individual (SES)PE10.4 Identify children with under nutrition as per IMNCI criteria and plan referral Growth and development of under-5- CSCS=Under 5 chid	
FRI	OR14.3Demonstrate the ability to convince the patient for referral to a higher centre in various orthopedic illnesses, based on the detection of warning signals and need for sophisticated management K	EN4.5 Elicit document and present a correct history, demonstrate and describe the clinical features, choose the correct investigations and describe the principles of management of OME	OP7.3.Demonstrate the correct technique of ocular examination in a patient with a cataract	CM2.1 Describe the steps and perform socio-cultural and demographic assessment of individual (SES)IM 11.7 Elicit document and present a medical history that will differentiate the aetiologies of diabetes including risk factors, precipitating factors, lifestyle, nutritional history, family history, medication history, co-morbidities and target organ disease- CSCS-DM	
SAT	IM7.18Enumerate the indications and interpret plain radiographs of	EN4 6. Elicit document and present a correct history,	OP7.4.Enumerate the types of cataract surgery and describe the	CM2.1 Describe the steps and perform socio-cultural and demographic	



	joints	demonstrate and describe the clinical features, choose the correct investigations and describe the principles of management of Discharging ear	steps, intra- operative and post- operative complications of extracapsular cataract extraction surgery.	assessment of individual (SES)IM 8.9 Elicit document and present a medical history that includes: duration and levels, symptoms, comorbidities, lifestyle, risk factors, family history, psychosocial and environmental factors, dietary assessment, previous and concomitant therapy-CSCS-HT
WEEK 4 MON	PM4.5Demonstrate correct assessment of muscle strength and range of movements	EN4.7 Elicit document and present a correct history demonstrate and describe the clinical features, choose the correct investigations and describe the principles of management of CSOM	OP7.4.Enumerate the types of cataract surgery and describe the steps, intraoperative and postoperative complications of extracapsular cataract extraction surgery.	CM2.1 Describe the steps and perform socio-cultural and demographic assessment of individual (SES) IM 4.9 Elicit document and present a medical history that helps delineate the aetiology of fever that includes the evolution and pattern of fever, associated symptoms, immune status, comorbidities, risk factors, exposure through occupation, travel and environment and medication use- CSCS-Fever
TUE	PM7.3Perform and demonstrate a correct neurological examination in a patient with spinal injury and determine the neurologic level of injury	EN4.8 Elicit document and present a correct history, demonstrate and describe the clinical features, choose the correct investigations and describe the	OP7.4.Enumerate the types of cataract surgery and describe the steps, intraoperative and postoperative complications of extracapsular cataract extraction	CM2.1 Describe the steps and perform socio-cultural and demographic assessment of individual (SES) CT 1.5 Elicit, document and present an appropriate medical history that includes risk factor, contacts, symptoms

		principles of management of squamosal type of CSOM	surgery.	including cough and fever CNS and other manifestations -CSCS-TB
WED	PM5.3Demonstrate the correct use of crutches in ambulation and postures to correct contractures and deformities	EN4.9 Demonstrate the correct technique for syringing wax from the ear in a simulated environment	OP7.To participate in the team for cataract surgery	CM2.1 Describe the steps and perform socio-cultural and demographic assessment of individual (SES) IM 24.2 Perform multidimensional geriatric assessment that includes medical, psycho-social and functional components- CSCS-Geriatrics
THUR	AN8.4Demonstrate important muscle attachment on the given bone	EN4.16 Observe and describe the indications for and steps involved in the performance of pure tone audiometry	OP7.To participate in the team for cataract surgery	CM2.1 Describe the steps and perform socio-cultural and demographic assessment of individual (SES)IM 11.7 Elicit document and present a medical history that will differentiate the aetiologies of diabetes including risk factors, precipitating factors, lifestyle, nutritional history, family history, medication history, co-morbidities and target organ disease- CSCS-DM/HT
FRI	OR12.1Describe and discuss the clinical features, investigations and principles of management of Congenital and acquired malformations and deformities of: a.	EN4.17 Enumerate the indications and interpret the results of an audiogram	OP7.To participate in the team for cataract surgery	CM2.1 Describe the steps and perform socio-cultural and demographic assessment of individual (SES)PE 18.3 Conduct Antenatal examination of women independently and apply at-risk approach in



	limbs and spine - Scoliosis and spinal bifida b. Congenital dislocation of Hip,Torticollis, c. congenital talipes equino varus			antenatal care-CSCS-ANC/PNC	
SAT	OR2.15Plan and interpret the investigations to diagnose complications of fractures like malunion, non-union, infection, compartmental syndrom	EN4.25 Elicit document and present a correct history, demonstrate and describe the clinical features, choose the correct investigations and describe the assessment principles of management of squamosal type of Nasal Polyp	OP7.6.Administer informed consent and counsel patients for cataract surgery in a simulated environment	End-posting evaluation	

Phone - 044/71565100, Web: kims.edu.in, Email: principal@kims.edu.in


2 WEEKS POSTING SCHEDULE 2019 BATCH

	Z VV LLIK	S POSTING SCHEDOL	L ZOIS BATTETT	ANIECTII	
				ANESTH	
				ESIA	
				/DENTIS	
DAY	CM	PSY	DVL	TRY	CASUALTY
	CM2.1 Describe the steps	PS3.4- THE		Introduct	
	and perform socio-cultural	IMPORTANCE OF	1. Describe	ion to	
	and demographic	ESTABLISHING	structure &	Anaesth	
	assessment of individual	RAPPORT ; PS3.5-	function of skin	esia.	1.
	(SES)PE 18.3 Conduct	PERFORM,DEMO	with its	Anaesth	Assessment
	Antenatal examination of	NSTRATE AND	appendages 2.	esia	and
	women independently and	DOCUMENT	Primary,	protocol	manageme
	apply at-risk approach in	MINI MENTAL	Secondary and	s &	nt of Allergy
MONDA	antenatal care- CSCS-ANC	STATE	special lesions 3.	guideline	and
Υ		EXAMINATION	History taking	S	Anaphylaxis
	CM2.1 Describe the steps			Pre	
	and perform socio-cultural			Operativ	
	and demographic			е	
	assessment of individual	PS5.2, PS5.3-	1.Identify and	evaluatio	
	(SES)PE 18.6 Perform	SCHIZOPHRENIA	grade the various	n,	1. ED
	Postnatal assessment of	AND PSYCHOTIC	common types of	consents	Approach
	newborn and mother,	ILLNESS-	acne 2.Identify	& lab	to
	provide	ADVANCED	and differentiate	investiga	poisoning
	advice on breast feeding,	715 VYINCED	vitiligo from	tions &	patients
	weaning and on family		other causes of	other	and initial
TUESDA	planning-CSCS-PNC		hypopigmentatio	requisite	resuscitatio
Υ			n	S	n
	CM2.1 Describe the steps		1.Identify and		
	and perform socio-cultural		distinguish		
	and demographic		psoriasis from	General	
	assessment of individual		other causes	Anaesth	
	(SES)PE10.4 Identify	PS6.2,PS6.3,PS7.	2.Various	esia.	
	children with under	2,PS7.3- MOOD	modalities for	Intubatio	3.
	nutrition as per IMNCI	DISORDERS	treatment of	n &	Assessment
	criteria and plan referral		psoriasis includng	airway	of Airway,
	Growth and development		systemic, topical	gadgets,	Breathing
WEDNE	of under-5- CSCS=Under 5		and	Techniqu	and
SDAY	chid		phototherapy	es	Circulation

					1
	CM2.1 Describe the steps				
	and perform socio-cultural				
	and demographic				
	assessment of individual			Regional	
	(SES)IM 11.7 Elicit			Anaesth	
	document and present a	PS8.2,PS8.3,		esia. Sub	
	medical history that will	PS9.2,PS9.3,		Arachnoi	
	differentiate the	PS10.2,PS10.3-		d,	
		<u> </u>		Brachial	
	aetiologies of diabetes	ANXIETY,	4 1 1 116 1		
	including risk factors,	SOMATOFORM,	1.Identify and	&	1.
	precipitating	STRESS RELATED	distinguish	Lumbar	Assessment
	factors, lifestyle,	DISORDERS	Lichen Planus	Plexus,	and
	nutritional history, family		lesions from	Epidural,	emergency
	history, medication		other causes. 2.	Caudal &	manageme
	history, co-morbidities and		Treatment	peripher	nt of
THURSD	target organ disease-		modalities of	al nerve	trauma
AY	CSCS-DM		Lichen planus	blocks	victims
	CM2.1 Describe the steps		,		
	and perform socio-cultural				
	and demographic				
	assessment of individual				
	(SES)IM 11.7 Elicit				
	document and present a	PS14.4- ELICIT			
	•	AND DOCUMENT			
	medical history that will differentiate the				
		CLINICAL		1	
	aetiologies of diabetes	FEATURES OF		Intra 	
	including risk factors,	CHILDHOOD AND		operativ	
	precipitating	ADOLESCENT	1. Identify and	e & Post-	
	factors, lifestyle,	MENTAL HEALTH	differentiate	operativ	
	nutritional history, family		scabies from	е	
	history, medication		other lesions 2.	monitori	Approach
	history, co-morbidities and		Treatment	ng and	to acute
	target organ disease-		modalities of	complica	abdomen
FRIDAY	CSCS-DM		scabies	tions	
	CM2.1 Describe the steps				
	and perform socio-cultural				
	and demographic	PS3.9,PS4.5,			
	assessment of individual	PS5.4, PS6.5,			
	(SES)IM 11.7 Elicit	PS7.5,PS8.5,			
	document and present a	PS9.5,			Burns and
	medical history that will	PS10.5,PS11.5,	1.Identify and		acute care
	differentiate the	PS12.5, PS13.5-	differentiate	IV fluid	of
	aetiologies of diabetes	FAMILY	pediculosis from		burns(ther
	_			manage	
	including risk factors,	PSYCHOEDUCATI	other lesions 2.	ment,	mal,
CATUS	precipitating	ON	Treatment	Blood &	electrical,
SATURD	factors, lifestyle,		modalities of	Blood	lightning
AY	nutritional history, family		pediculosis	Products	injury)

				Γ	
	history, medication				
	history, co-morbidities and				
	target organ disease-				
	CSCS-DM				_
	CM2.1 Describe the steps			DE1.1	Emergency
	and perform socio-cultural			Enumera	manageme
	and demographic			te the	nt of
	assessment of individual			parts of	Drowning
	(SES)IM 8.9 Elicit			the .	
	document and present a			tooth	
	medical history that	PS4.2, PS4.3,		DE1.3	
	includes: duration and	PS4.5- ALCOHOL		Identify	
	levels, symptoms,	AND SUBSTANCE	1. Diagnostic	Dental	
	comorbidities, lifestyle,	USE DISORDERS	features of	caries	
	risk factors, family		dermatphytes in	DE1.4	
	history, psychosocial and		adult and	Discuss	
	environmental factors, dietary assessment,		children 2.	the role of dental	
	previous and concomitant		Identify Candida species in fungal	caries as	
MONDA	therapy- CSCS-HT		scraping and KOH	a focus	
Y	therapy- cscs-iii		mount	of sepsis	
•	CM2.1 Describe the steps		mount	DE2.1	Bites and
	and perform socio-cultural			Discuss	stings-
	and demographic			the	Snake bite,
	assessment of individual			various	Scorpion Scorpion
	(SES) IM 4.9 Elicit			causes	sting, Bee
	document and present a			for	and other
	medical history that helps			partial	Envenomati
	delineate			/complet	on bite
	the aetiology of fever that			e loss of	
	includes the evolution and			teeth	
	pattern of fever,	LUCTORY TAKING		and	
	associated symptoms,	HISTORY TAKING AND		associate	
	immune status,	AND ASSESSMENT OF		d	
	comorbidities, risk	ELDERLY		structure	
	factors, exposure through	MENTAL HEALTH		S	
	occupation, travel and	WILLWIALTILALIT		DE2.4	
	environment and			Enumera	
	medication use- CSCS-			te	
	Fever			common	
			1. Identify and	ways of	
			distinguish viral	restoring	
			infections of the	the	
			skin 2.	edentulo	
TUESS			Indications and	us state	
TUESDA			procedure of	DE2.5	
Υ			Tzanck smear	Counsel	

				patients on the	
				importan	
				ce of	
				restoring	
				missing	
				teeth/tis	
				sues	
				with	
				respect	
				to the benefits	
				on oral	
				and	
				systemic	
				health.	
	CM2.1 Describe the steps			DE3.3	
	and perform socio-cultural			Identify	
	and demographic			malocclu	
	assessment of individual			sion	
	(SES) CT 1.5 Elicit,			DE3.4	
	document and present an appropriate medical			Counsel patients	
	history that			with	
	includes risk factor,			respect	
	contacts, symptoms	PS13.2,PS13.3-		to	
	including cough and fever	PSYCHOSEXUAL		correctio	
	CNS and other	AND GENDER		n of	
	manifestations -CSCS-TB	IDENTITY	1. Demonstrate	malocclu	
		DISORDERS	clinical features	sion and	
			of leprosy	the role it	
			including		
			neurological examination 2.	might have on	
			Enumerate the	oral	
			indications and	health	
			observe the	specifical	
WEDNE			procedure of SLIT	ly on the	Basic life
SDAY			SKIN SMEAR	TMJ	support
		PS17-		DE4.1	
		ASSESSMENT OF		Discuss the	
		PSYCHIATRIC		prevalen	Pain
		EMERGENCIES,		ce of oral	assessment
		PS18.2- ECT	Identify Atopic	cancer	and
THURSD	Epidemiological Exercise	DEMONSTRATIO	Dermatitis and its	and	manageme
AY	Revision/ OSPE	N	management	enumera	nt in ED



	1	Т		
			te the	
			common	
			types of	
			cancer	
			that can	
			affect	
			tissues	
			of the	
			oral	
			cavity	
			DE4.2	
			Discuss the role	
			of	
			etiologic	
			al factors	
			in the	
			formatio	
			n of	
			precance	
			rous	
			/cancero	
			us	
			lesions	
			DE4.3	
			Identify	
			potential	
			pre-	
			cancerou	
			S	
			/cancero	
			us	
			lesions	
			DE4.4	
			Counsel	
			patients	
			to risks	
			of oral	
			cancer	
			with	
			respect	
			to	
			tobacco,	
			smoking,	
			alcohol	
			and	
			other	

				causativ	
				e factors.	
		PS15.3- MENTAL RETARDATION; IQ ASSESSMENT DEMONSTRATIO N	1.Identify and distinguish bacterial infections of the skin 2. Perform gram staining 3. Distinguish and identify urticaria from other lesions	DE5.3 Identify Periodon tal disease DE5.4 Discuss the role of Periodon tal disease as a	Monitoring of critically ill patients
FRIDAY	Spotters -Revision		4.Demonstrate dermographism	focus of sepsis	Triage - Inhospital
SATURD		PS14.4, PS15.3, PS16.4 - FAMILY PSYCHOEDUCATI ON; DEMONSTRATIO N OF PSYCHOMETRIC ASSESSMENT TOOLS	ASSESSMENT &	PA24.1 Describe the etiology, pathoge nesis, patholog y and clinical features of oral	Triage-
AY	End Posting Evaluation		FEEDBACK	cancers	Prehospital
					Approach to chest pain in emergency
					Mass casualty and disaster manageme nt
					Acute Neurologica I emergency